

Engineering progress

What drives the furniture industry? The continuous search for the perfect appearance, combined with the need for uncompromising reliability. Two standards which are deeply engrained in REHAU's DNA. This is the reason why we always scrutinise our existing products in order to turn something already good into something even better and simultaneously set new trends. In doing so, we always remain focused on the quality benchmark that has made us what we are today. In other words: Engineering progress. Enhancing lives.







Enabling creativity, creating favourite places.

Storage solutions to suit any taste, without compromising on functionality – that's the aim of our 'The Art of Storage' collection. Whether it's noble matt, glass-effect or metal tambour doors or a FLIPDOOR cabinet system – you can decide which storage solution is right for you.

Matching surfaces and edgebands in the coordination guide complete the product range.

RAUVOLET tambour door and storage solutions

True to our motto 'Engineering progress.
Enhancing lives.' we work on enriching your life and that of your customers just a little more with our well-thought-out innovations.

01 What we offer: Our materials & services



Whether it is high gloss or matt, metallic or simple and understated: we present you the available materials of our tambour door systems in this section.

The world of materials and surfaces

Functionality meets design

Page 10



Our services

In this section, we will present some of our current services to you:

Tambour door configurator

Made-to-measure from a quantity of 1 Page 12

Customised printing

Freedom in design Page 13

REHAU coordinated design

An uncompromisingly harmonious and flawless appearance

Page 14

02 What awaits you: **Our product ranges**

Discover the diversity of RAUVOLET solutions, their properties and advantages, as well as all the key information about colours, dimensions, etc.

Innovation instead of lack imagination

FLIPDOOR Page 18

The allure of real glass

RAUVOLET vetro-line Page 20

Smart glass in a tambour door

RAUVOLET crystal-line Page 22

Elegance and functionality

RAUVOLET noble matt Page 24

The classic


Page 26 RAUVOLET metallic-line

The flexible all-rounders

RAUVOLET color-line and decor-line Page 28

Improved room acoustics

RAUVOLET acoustic-line Page 29







01 What we offer

By constantly testing the limits of what is possible – coupled with an unerring instinct for trends, desires and requirements – we create solutions with the aspiration of enriching our lives. Discover our tailor-made services.

The world of materials and surfaces

Functionality meets design

Configurators

Made-to-measure from a quantity of 1

Customised printing

Freedom in design

REHAU coordinated design

An uncompromisingly harmonious and flawless appearance


O1 The world of materials and surfaces

Glass – modernity and airiness combined.

Elegance paired with perfection for light, glossy results.

When it comes to precious stones such as diamonds, quality matters. The cut is largely responsible for ensuring that the right amount of light enters the stone and is reflected. This results in the perfect interplay of light and shade.

Just as the facets make a diamond look attractive, glass surfaces and cuts also enhance pieces of furniture. The three storage solutions RAUVOLET vetro-line, RAUVOLET crystal-line and FLIPDOOR add a glossy look, but also modernity and airiness, to a room.





Matt – a timeless feel, at any time.

Meeting demanding requirements for modern aesthetics and showcasing design features in eye-catching ways.

A matt finish is one of the major design trends. It captivates with its subtle elegance.

The matt surfaces in the RAUVOLET noble matt, crystal-line and FLIPDOOR product lines make luxury design more suitable for everyday use than ever before. They have unique tactile characteristics, a wide range of colours for all design features, while still requiring particularly little maintenance. We use innovative technologies to achieve this and draw on many years of experience as a system provider.

Metal – fits any design.

Characterful surface combined with durability.

Metal has become an integral part of modern interior design and can be found in more and more homes. Metallic surfaces are not only visually striking, but also very durable and functional, making them an attractive choice for spaces where these properties are in particular demand, such as in kitchens, shops or the medical sector.

The RAUVOLET metallic-line can be perfectly combined with wood shades, stone effects, glass or matt surfaces, creating unlimited design combinations.





The classics – durable and individual.

Natural vibrancy and impressive colour schemes – inspired by nature, refined with individuality.

Bringing nature indoors remains an ongoing trend – especially in kitchens that open onto the garden. Natural furnishings help us to forget the stress and hectic of everyday life.

This is exactly where RAUVOLET decor-line comes in, with its wide range of wooden decorative designs, such as birch, maple or cherry. Those who like a classic look can rely on RAUVOLET color-line. It is often a requirement in offices and shops, but also in the private sector to be able to adapt the tambour door to its surroundings.

Made-to-measure configuration – from a quantity of 1

The innovative REHAU tambour door & FLIPDOOR configurator provides a wealth of creative design options.



You can configure storage systems for kitchens, bathrooms, offices or living spaces made-to measure - from a quantity of 1.

www.rehau.com/services



More design freedom

The drive to create unique living spaces is one of the megatrends in our society.

With RAUVOLET customised printing, REHAU now enables home and business owners to print their own images and logos on their tambour door systems and integrate them into their existing interiors just the way they want.

- Maximum design freedom that can be individually matched
- Wide range of options thanks to our integrated image gallery
- Smooth, quiet running thanks to REHAU component technology
- Horizontal & vertical use to fit any space
- Flexible installation thanks to different mechanisms and track systems
- From a quantity of 1 via the tambour door configurator





Uncompromisingly harmonious: our product range coordination guide

Those, who value flawless results opt for REHAU, because our product range coordination guide ensures that surfaces, edgebands and storage solutions are perfectly matched in terms of appearance, tactile characteristics and materials.

This not only looks good, but also saves you time and energy – because you can get all components conveniently and reliably from one source. You can then focus on your real work: creating favourite places.















02 What awaits you

RAUVOLET tambour doors and FLIPDOOR offer you numerous ways to give your creativity free rein.

Choose revolution, not evolution

FLIPDOOR

The allure of real glass

RAUVOLET vetro line

Smart glass in a tambour door

RAUVOLET crystal-line

Elegance and functionality

RAUVOLET noble matt

The classic

RAUVOLET metallic-line

The flexible all-rounders

RAUVOLET color-line and decor-line

Improved room acoustics

RAUVOLET acoustic line



When you approach storage space as design in its own right, and go beyond mere functionality and conventional ideas, a simple overhead kitchen cabinet can be transformed into something completely new: FLIPDOOR.

The straight lines of the silhouette with 130 mm slats height — without visible track system — make a great first impression, but open FLIPDOOR cupboards are real eye-catcher, too. FLIPDOOR also offers outstanding practicality on every level: from its exceptionally smooth-running scissor movement via the space-saving opening mechanism through to the delivery of the complete cabinet.

Available colours:

| Carcass | Front | |
|-------------------|---------|---------------------------|
| White 154726 | Bianco | matt 1696L* HGL V2778* |
| Ivory 154727 | Perla | matt 1697L HGL V2892 |
| Silk grey 154728 | Nebbia | matt 1911L HGL 1910L |
| Taupe grey 154729 | Titanio | matt 2109L* HGL 2107L |
| Black 154730 | Piano | matt 2016L* HGL 2015L* |





Advantages of FLIPDOOR

 Easy handling due to smooth-running scissor movement

Coordinated

- Flush closing demonstrates high quality
- Efficient use of space due to space-saving opening mechanism
- No abutting edges for greater safety in everyday life
- Ready for immediate use
 FLIPDOOR is supplied fully assembled, including matching carcass



Customised via the configurator

Width: 600 mm, 900 mm or 1,000 mm Height: 650 mm or 780 mm Depth: 373 mm

Quick delivery programme* Size: 900 x 780 x 373 mm





The innovative RAUVOLET vetro-line real glass tambour door system represents the highest level of interior design and brings the allure of glass indoors.

The sleek track system in aluminium, stainless steel or onyx black and slats made of sophisticated real glass, mounted flush to the vertical pelmet, make this glass tambour door cabinet the highlight of any room. With its 50 mm-wide slats made out of single-pane safety glass, RAUVOLET vetro-line achieves a harmonious, two-dimensional front. That's the secret of its impressive appearance, with the play of light creating a vibrant design experience in interior settings.

Available colours:









satinato*

black

white

Advantages of RAUVOLET vetro-line

- Colour-coordinated glass handle ensures a harmonious overall effect
- Sleek design thanks to reduced width of the guide rail
- Flush glass tambour doors for an appealing interior design
- Slats made of real glass
 ensure a high-quality appearance along with high load-bearing stability
- Easy to install thanks to the 'plug & play' cassette solution



Delivery options


Standard set dimensions 600 x 1,000 mm 600 x 1,500 mm 900 x 1,000 mm 900 x 1,500 mm







^{*}with lateral dot matrix pattern



The RAUVOLET crystal-line tambour door system combines the aesthetic appeal of glass with all the benefits of a polymer tambour door system.

With 50 mm slats of polymer glass laminate, RAUVOLET crystal-line creates a harmonious, two-dimensional front panel that offers outstanding scratch resistance and breaking strength for everyday use. The track system is available as standard in aluminium, stainless steel or onyx black. The complete variant track system and vertical pelmet are available in RAUVISIO crystal for a colour and material match - ensures an optimal coordinated design.

Available colours:

Bianco

high-gloss V2778 matt 1696L

Oro Bianco matt 2587L



matt 2584L

Magnolia

high-gloss 73703 matt 1698L



Luminoso

matt 25861


Basalto matt 2585L



Coordinated

Titanio

high-gloss 2015L matt 2109L matt 2016L







Advantages of RAUVOLET crystal-line

50 mm slats

bring a sense of calm to the overall appearance

- 3 colour options in the accessory set ensure a harmonious overall effect
- Easy to install
- thanks to the 'plug & play' cassette solution Seamless appearance
- thanks to RAUVISIO crystal accessory set (complete variant)

• The right colour for every project thanks to freely selectable RAL colour (RAUVISIO crystal vario* on request)





Delivery options

Standard sets for 16 mm and 19 mm panel thickness in the following dimensions:

600 x 1,000 mm

600 x 1,500 mm

900 x 1,000 mm

900 x 1,500 mm







A matt finish is one of the biggest design trends. It captivates with its subtle elegance.

RAUVOLET noble matt makes luxury designs more suitable for everyday use than ever before. Easy to use, it ensures maximum use of the available storage space and merges seamlessly with the front when closed – without a break in material or colour. The tambour doors coordinate perfectly with our noble matt RAUVISIO noir and RAUVISIO brilliant noble matt fronts.

Available colours:

Maltese Mist

Tambour door V3608 Surface noir & brilliant noble matt 2463L

Boxcar Blonde

Tambour door V3610 Surface noir & brilliant noble matt 2464L

Gaslit Alley

Tambour door V3554 Surface noir & brilliant noble matt 2459L

Casa Blanca

Tambour door V3552 Surface noir & brilliant noble matt 2453L

Silver Lake

Tambour door V3553 Surface noir & brilliant noble matt 2456L

Olive Detour

Tambour door V3556 Surface noir & brilliant noble matt 2460L

High Low

Tambour door V3612 Surface noir & brilliant noble matt 2454L

Smoke Stack

Tambour door V3613 Surface noir & brilliant noble matt 2457L

Midnight Dash

Tambour door V3600 Surface noir & brilliant noble matt 2462L

Coordinated

design
with RAUVISIO noble

Capital Starlit

Tambour door V3611 Surface noir & brilliant noble matt 2455L

Trench Coat

Tambour door V3609 Surface noir & brilliant noble matt 2458L

After Dark

Tambour door V3555 Surface noir & brilliant noble matt 2461L

Advantages of RAUVOLET noble matt

 High scratch resistance to withstand everyday life

 Anti-fingerprint and soft-touch functionality prevents unsightly marks and is pleasant to the touch

 Pleasant to use thanks to easy running

 Easy to install thanks to the 'plug & play' cassette solution

 Seamless appearance thanks to matching accessory set

13

Delivery options

Standard sets for 16 mm and 19 mm board thickness in the following dimensions: $600 \times 1,500$ mm $900 \times 1,500$ mm

Customised via the configurator

Modular construction system: create your matching horizontal or vertical tambour door system from our standard stock range









The high-quality metal effect of aluminium or stainless steel combined with the functional characteristics of polymer tambour door systems.

Available as 20 mm or 25 mm slats and a wide range of accessories, RAUVOLET metallic-line is an impressive option for creative interior design. Its timeless metallic look makes it the perfect match for a huge range of colours and decorative designs, and the wide choice of track systems, slam rails and slat widths gives you plenty of flexibility when planning your interior.

Available colours:





Aluminium 230L

Brushed stainless steel 360L

Advantages of RAUVOLET metallic-line

- Attractive appearance combination of real metal with a polymer tambour door system
- Pleasant to touch due to first-class fabrication
- Smooth, quiet running thanks to REHAU component technology
- **Versatile design** thanks to 20 mm and 25 mm slat widths
- Easy to install thanks to the 'plug & play' cassette solution



Delivery options

Standard sets for 18 and 19 mm panel thickness in the following dimensions: $600 \times 1,000$ mm $600 \times 1,500$ mm $900 \times 1,000$ mm $900 \times 1,500$ mm

Made-to-measure via the configurator

Modular construction system: create your matching horizontal or tambour door system from our standard stock range

Cross-section of tambour door profile variants











When flexibility, adaptability and functionality are required.

With the RAUVOLET color-line and RAUVOLET decor-line tambour door systems, REHAU supplies two product ranges focused on maximum flexibility and adaptability, without compromising on user friendliness. With a choice of 10 decorative designs and colours, a variety of handles and built-in mechanisms and a wide range of different profile geometries, you are free to use the system any way you want.

Available colours:



Advantages of RAVOLET color-line/decor-line

- Wide range of colour and design options thanks to 10 different colours and decorative designs
- Flexible installation thanks to different mechanisms and track systems
- Smooth, quiet running thanks to REHAU component technology
- Horizontal & vertical use to fit any space



Delivery options

Customised via the configurator.

Modular construction system: create your machting horizontal or vertical tambour door system from our standard stock range.

Various tambour door profiles available



Undisturbed working: RAUVOLET acoustic-line


This patented tambour system transforms a simple cabinet into an effective sound insulator.

The tambour door system is the only one in its class that absorbs sound in a linear way across the entire frequency range – and it's especially effective in the range used for speech. In doing so, it shields office workers from irritating ambient noise. The RAUVOLET acoustic-line tambour door system combines the functional and design requirements you would expect from a modern office with highly effective sound insulation.

Available colours:



Pure white RAL9010



Aluminium 7194

Advantages of RAUVOLET acoustic-line

- **Highly effective sound insulation** across the whole frequency range
- 3 in 1
 combines acoustic effectiveness with high-quality design and practical storage
- High sound absorption rate of $\alpha_w = 0.7$
- Sound absorption class B (extremely absorbent)
- Space-saving tambour door system with up to 20% more efficient use of space
- Can be ordered from a quantity of 1 via the tambour door configurator



Delivery options

Made-to-measure via the configurator







You are welcome to order free samples:

www.rehau.com/rauvolet

Do you have any questions about our products and services? We will be happy to help you:

interior@rehau.com www.rehau.com/interior

© Photos: Getty Images

p. 06: Bloomberg Creative Photos

p. 08: svetikd / E+

p. 10: top, large: Hoang Minh Dinh / EyeEm, small: Tomekbudujedomek / Moment, bottom, large: Jenner Images / Moment,

small: yuanyuan yan / Moment

p. 12: skynesher / E+ p. 30: Westend 61

p. 27, bottom, 28: in cooperation with Pixelbox and Kooplast $\,$

This document is protected by copyright. All rights based on this are reserved. No part of this publication may be translated, reproduced or transmitted in any form or by any similar means, electronic or mechanical, photocopying, recording or otherwise, or stored in a data retrieval system.

Our verbal and written advice with regard to usage is based on years of experience and standardised assumptions and is provided to the best of our knowledge. The intended use of REHAU products is described comprehensively in the technical product information. The latest version can be viewed at www. rehau.com/TI. We have no control over the application, use or

processing of the products. Responsibility for these activities therefore remains entirely with the respective user/processor. Where claims for liability nonetheless arise, they shall be governed exclusively according to our terms and conditions, available at www.rehau.com/conditions, insofar as nothing else has been agreed upon with REHAU in writing. This shall also apply for all warranty claims, with the warranty applying to the consistent quality of our products in accordance with our specifications. Subject to technical changes.

© REHAU Industries SE & Co. KG Helmut-Wagner-Straße 1 D-95111 Rehau

www.rehau.com/locations B70707 EN 01.2023