

RAUVISIO House program guide 2024

Contents

High-gloss
10 RAUVISIO brilliant™ high-gloss acrylic surface

Matte

20 RAUVISIO noir™

monotonic matte surface **28** RAUVISIO noir[™] compact monotonic matte surface

30 RAUVISIO shade[™] super-matte PET surface

Crystal

40 RAUVISIO crystal™ acrylic surface

48 RAUVISIO crystal slim[™] acrylic surface

Natural

52 RAUVISIO terra[™] soft, textured HPL surface

60 RAUVISIO ingrain[™] wood fiber laminate surface

70 RAUVISIO ferro[™] metallic PET surface

Program options

82 Door options

84 Integrated handles

86 Floating shelves

Resources

90 Online door portal

90 Ordering information

91 Service and care, including warranty

92 Edgeband

94 Designer resources

97 REHAU Planet first

98 RAUVISIO surfaces overview

New offerings for 2024

RAUVISIO crystal Agate collection


Appliance end panels



Welcome to **RAUVISIO House**SM, a collective of engineers, creatives, designers and artisans who help you create spaces that tell your individual story. Find inspiration in the colors, textures and technologies of our **RAUVISIO House** lines. From gloss to matte, crystal, natural and metal, each line is curated to be a classic of modern living and human-made for precision and permanence.



RAUVISIO House is your single stop for coordinated laminates, boards, edgeband, fabricated panels and modern cabinet doors, each in a myriad of colors and finishes. No detail is unimportant as we transform your chosen surface into life-proof panels using advanced technologies such as seamless REHAU LaserEdgeTM finishing, antimicrobial properties, self-healing and fingerprint resistance, for one elegant surface-to-edge experience.



Add depth with high-gloss.



Plunge into reflection.

RAUVISIO brilliant high-gloss acrylic surface creates a space where voyaging beyond the surface becomes part of everyday life. More than a glossy finish, this material transports you with layers of color that illuminate their surroundings, making them swirl with watery fullness.



Left: RAUVISIO brilliant Cubanite; RAUVISIO crystal Menta polished; RAUVISIO noir compact Casa Blanca Above: RAUVISIO brilliant Cemento

Water captivates.

Our fascination with life below the surface starts by looking within. We have, in **RAUVISIO brilliant**, distilled a water-like reflective quality and curated collections that are shaped by the lack of or abundance of water. Submerge yourself in collective memories found in these colorful landscapes and be filled with tranquility and luminosity. In these spaces, diving beyond the surface becomes part of everyday life.

Glacier collection



Ocean collection




River collection




Dune collection



Fog collection







14 RAUVISIO brilliant RAUVISIO brilliant

Finished door & component options

Profile specifications

Appearance	High-gloss
Door style	Slab and shaker
Design style	Modern, contemporary
Construction	PUR laminated face and back, REHAU LaserEdge
Shaker stiles and rails	3 in (76.2 mm), custom widths also available
Face material	High-gloss acrylic, multiple colors
Back material	High-gloss acrylic, matching color
Edgeband	High-gloss ABS, matching color
Core	Super-refined MDF
Board thickness	3/4 in (19.3 mm)

Cabinet door size parameters*

Minimum slab	3 x 5 in (76.2 x 127 mm)
Maximum slab	50 x 109 in (1270 x 2768.6 mm)
Minimum shaker	8-7/8 in W x 11 in H (225.4 mm W x 279.4 mm H)
Maximum shaker	30 in W x 65 in H (762 mm W x 1651 mm H)

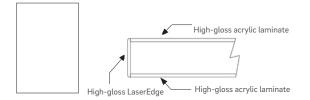
Edgebanding profile

Top edge	1.0 mm radius	
Bottom edge	1.0 mm radius	
Edgeband finish	Mirror gloss, color matched	

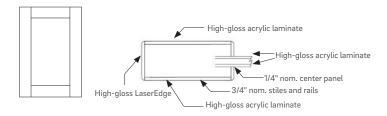
Accessory products

1/4 in. thick components	Cut-to-size with raw edges
Integrated handle	1-17/64 and 5/64 in (32 and 2 mm)
Floating shelves	22 to 96 in (558.8 to 2438 mm) wide
Appliance end panels	1.5 in thick panel, up to 4 ft W x 9 ft H

Slab profile



Shaker profile



Material options

Board specifications*

Board Specifications		
Construction	PUR laminated face and back	
Face material	High-gloss acrylic, multiple colors	
Back material	High-gloss acrylic, multiple colors	
Core	Super-refined MDF	
Size	51 x 110 in x 19.3 mm	
Laminate specifications		
Construction	Acrylic	
Material	High-gloss acrylic	
Size	51 x 110 in x 0.7 mm	
Edgebanding options		
ABS Mirror gloss	23 x 1.0 mm x 100 M	
ABS Mirror gloss LaserEdge	23 x 1.2 mm x 100 M	
ABS Mirror gloss	43 x 1.0 mm x 100 M	

^{*}Starting May 2024 board sizes will be updated. See page 99 for updated sizes.

Features & benefits

- Mirror-like reflective qualit
- Decades of UV stability
- Intense color depth
- Chemical and stain resistant
- Up to 60% lower production costs compared to painted components
- Editable with woodworking tools
- Ability to miter fold and cut
- Double-sided finished panel or cabinet door
- Matching floating shelve

Cleaning and care

Clean with a damp microfiber cloth and mild soap if needed. Do not dry-wipe the acrylic finish. Avoid abrasive cleaners, solvent-based cleaners and harsh chemicals. Do not use paper towels, brushes or scouring pads. REHAU is not responsible for any damage done by abrasive cleaning products or procedures.

Protective coat

A protective peel coat is applied to the top of the high-gloss surface, as well as to the edgebanded sides. Do not expose peel coat to direct sunlight before removal. Remove promptly after installing cabinet but prior to mounting decorative hardware. To remove peel coat, use rubber fingertips or our peel coat removal tool.

na.rehau.com/brilliant

16 RAUVISIO brilliant RAUVISIO brilliant

Material properties & performance

Visual cital acteristics	Test standard	Requirements	Result
Surface gloss level	AMK-MB-009, 09/2010	60° measurement	High-gloss: > 85 GLE
Color	AMK-MB-009, 09/2011	No significant changes to master sample	Pass
Surface	AMK-MB-009, 09/2012	Uniform surface, no defects visible from 0.7m	Pass
Lightfastness	DIN EN ISO 4892-2 Art B (behind window glass)	Assessment according to blue scale	≥ Level 7
	Assessment according to DIN EN ISO 105 A02	Assessment according to blue scale	≥ Level 4
Surface properties			
Chemical resistance	DIN 68861/T1	High-gloss: 1A	1A
Scratch-resistance	DIN 68861/T4	High-gloss: 4D	4D
Performance in dry heat	68861/T7/ DIN EN 12722 DIN CEN TS 16209	Stress group min: 7D Class C	No change at 70C
Performance in moist heat	68861/T8/ DIN EN 12721	Stress group min: 8B	No change at 70C
Material properties			
Top laminate raw density	DIN EN 323	-	1.35g/cm ³
Fire behavior	DIN 4102/1	-	B2 (normal combustibility)
Material unit/Sand content	Residue on ignition	-	≤1%
Formaldehyde emissions	EN 622 and TSCA Title VI	Class E1: < 0.09 PPM TSCA: < 0.11 PPM	E1/CARBII/TSCA Title VI
Finished component test (A	.MK Kitchen Tests)		
Temperature resistance	AMK-MB-001	Pass	Pass
Infiltration of water vapor	AMK-MB-005 module 1	Pass	Pass
Humid climate resistance	AMK-MB-005 module 2	Pass	Pass
Alternating climate resistance	AMK-MB-005 module 3	Pass	Pass
Long-term heat storage: 4 weeks at 50C	Assessment after 24 hrs	Pass	Pass
Environmental			
Forest Management Certifications	-	-	PEFC Certification
Indoor air comfort - ultra low VOC	RAL-GZ 430	Less than 3 mg/m ³ TVOC after 3 days, less than 0.4 mg/m ³ after 28 days	Pass (0.0mg/m³)
		,	
REACh	(EG) 1907/2006 (REACh) Article 33	Contains less than 0.1% of any "substances of very high concern"	Pass

RAUVISIO brilliant high-gloss acrylic surface features a color-matched PMMA layer instead of a clear top layer, giving it intense color depth with decades of UV stability. With tones from tranquil to vibrant, this supremely reflective material is offered as boards and edgeband or fabricated panels and cabinet doors. Double-sided panels and doors are supplied with an MDF core that is CARB2, TSCA Title VI certified and finished with perfectly matched REHAU LaserEdge.

The result: Whites that stay white and colors that remain true, combined with the monolithic aesthetic of a high-end lacquered door. Ride the waves of uninhibited reflection and plunge beneath the surface to colorful depths with **RAUVISIO brilliant**.



RAUVISIO brilliant Bianco

Experience the super-soft look and feel of **matte.**



Lay a refined foundation.


RAUVISIO noir monotonic matte surface is irresistibly lush and leaves nothing to chance by obscuring fingerprints and scratches. Linger with the visual and tactile sensations of seamless matte from every angle.



Colors that suit all your needs.

Inspired by the mystique of the cinematic film genre, **RAUVISIO noir** transports your imagination and senses to worlds of the past with its rich low-key colors. Take a stroll down a gaslit boardwalk, embrace the ambiance of a candlelit dinner, merge minimalism with classic panache to provoke jealous gazes. Choose the line designers identify as the embodiment of elegance: **RAUVISIO noir**.





24 RAUVISIO noir 25

Finished door & component options

Profile	specific	ations

Appearance	Super-matte
Door style	Slab, siena and shaker
Design style	Modern, contemporary
Construction	PVA or PUR laminated face and back, REHAU LaserEdge
Shaker stiles and rails	3 in (76.2 mm), custom widths also available
Siena stiles	3 in (76.2 mm)
Face material	Super-matte monotonic laminate, multiple colors
Back material	Super-matte monotonic laminate, matching colors
Edgeband	REHAU LaserEdge, matching color
Core	MDF or particle board
Board thickness	3/4 in (19.5 mm)

Cabinet door size parameters

Minimum slab	3 x 5 in (76.2 x 127 mm)
Maximum slab	50 x 119 in (1270 x 3022.6 mm)
Minimum shaker	8-7/8 in W x 11 in H (225.4 mm W x 279.4 mm H)
Maximum shaker	30 in W x 65 in H (762 mm W x 1651 mm H)
Minimum siena	11 in W x 6 in H (152.4 mm W x 279.4 mm H)
Maximum siena	50 in W x 60 in H (1270 mm W x 1524 mm H)

Edgebanding profile

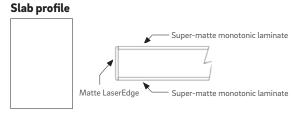
Top edge	1.0 mm radius	
Bottom edge	1.0 mm radius	
Edgeband finish	Elegant matte, color matched	

Accessory products

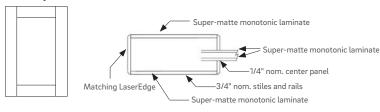
, p		
1/4 in. thick components	Cut-to-size with raw edges	
Integrated handle	1-17/64 and 5/64 in (32 and 2 mm)	
Floating shelves	22 to 96 in (558.8 to 2438.4 mm) wide	
Appliance end panels	1.5 in thick panel, up to 4 ft W x 9 ft H	

Siena profile





Shaker profile



Material options

Board specifications

Dodi a specifications		
Construction	PVA or PUR laminated face and back	
Face material	Super-matte monotonic laminate, multiple colors	
Back material	Super-matte monotonic laminate, matching colors	
Core	MDF or particle board	
Size	51 x 120 in x 19.5 mm	
Laminate specifications		
Construction	Electron Beam Cured High Pressure Laminate (HPL)	
Material	Super-matte monotonic laminate	
Size	ize 51 x 120 in x 0.9 mm	
Edgebanding options		
ABS	23 x 1.0 mm x 100 M	
ABS LaserEdge	23 x 1.2 mm x 100 M	
ABS	43 x 1.0 mm x 100 M	

Features & benefits

- Irresistibly soft touch finish
- Deeply light-absorbent
- Seamless matte from every angle; front, back and edge
- Fingerprint, impact and scratch resistant
- Bacteria, mold and stain resistant
- Suitable for contact with for
- Independent thermal healing of microscratches
- Anti-microbial, ultra-low in VOCs and phenol-free
- Double-sided finished panel or cabinet door
- Matching floating shelves

Cleaning and care

Clean with a damp microfiber cloth and mild soap if needed. RAUVISIO noir is resistant to most chemicals and solvent-based cleaners, but harsh chemicals should be avoided. Do not use brushes or scouring pads. REHAU is not responsible for any damage done by abrasive cleaning products or procedures.

Protective coat

A protective peel coat is applied to the top and bottom surfaces. Do not expose peel coat to direct sunlight before removal. Remove promptly after installing cabinet but prior to mounting decorative hardware. To remove peel coat, use rubber fingertips or our peel coat removal tool.

na.rehau.com/noir

RAUVISIO noir 27

Material properties & performance

Visual characteristics			
	Test standard	Requirements	Result
Surface gloss level	ISO 2813	85º measurement	1.5 GLE
Color	AMK-MB-009, 09/2011	No significant changes to master sample	Pass
Surface	AMK-MB-009, 09/2012	Uniform surface, no defects visible from 0.7m	Pass
Lightfastness	DIN EN ISO 4892-2 Art B (behind window glass)	Assessment according to blue scale	≥ Level 6
	Assessment according to DIN EN ISO 105 A02	Assessment according to blue scale	≥ Level 4
Surface properties			
Chemical resistance	DIN 68861/T1	Matte: 1B	1B
Acids resistance	SEFA 8-PL-2016 Section 8.1	Pass	Pass
Scratch-resistance	EN 438-2.25	Appearance	≥4
Micro-scratch resistance	EN 438-2.30	Visual assessment	5
Resistance to surface wear	EN 438-2.10	Initial point	Initial point: > 200 rev Wear value: > 350 rev
Performance in dry heat	EN 438-2.16	Appearance	≥4
Performance in moist heat	68861/T8/ DIN EN 12721	Stress group min: 8B	≥4
Performance in water vapor	DIN 438-2.14	Level 5: No changes	≥4
Impact resistance large diameter ball	EN 438-2.21	Drop height Indentation diameter	≥ 800 mm ≤ 8 mm
Linear thermal coefficient of expansion	IOS 11359-2	+10C+40C +20C+80C	Longitudinal: < 0.55% Transverse: < 1.05%
Hygene (Suitability for food service)	NSF/ANSI 35	-	Pass
Contact with food - overall migration	EN 13130-23	-	Pass
Material properties			
Top laminate raw density	DIN EN 323	-	1.35g/cm ³
Fire behavior	DIN 4102/1	-	Standard: Class B Fire resistant: Class A
Flame spread index ASTM E84		Class A: 0-25 Class B: 26-75 Class C: 76-250	Standard: 40 Fire resistant: 0
Smoke developed index	ASTM E84	Class A, B, C: 0-450	Standard: 40 Fire resistant: 35
Formaldehyde emissions	EN 622 and TSCA Title VI	Class E1: < 0.09 PPM TSCA: < 0.11 PPM	E1/CARBII/TSCA Title VI

Test standard	Requirements	Result
EN ISO 16000-9	Phenol content in resin	Phenol free
UNI EN ISO 16000-9:2006 + ISO 16000-6:2011	Less than 5 μg/m³ Total Volatile Organic Compounds	Class A+ (meets Greenguard requirements)
low VOC ISO 16000-6:2011 Antibacterial properties - JIS Z 2801:2010 Evaluation of microorganisms		> 3.6 log reduction > 99.975 % reduction
(EG) 1907/2006 (REACh) Article 33	Contains less than 0.1% of any "substances of very high concern"	Pass
2011/65/EU (RoHS), appendix II (including amendment 2015/863/EU 31MAR2015)	Contains no restricted substances	Pass
	EN ISO 16000-9 UNI EN ISO 16000-9:2006 + ISO 16000-6:2011 JIS Z 2801:2010 (EG) 1907/2006 (REACh) Article 33 2011/65/EU (RoHS), appendix II (including amendment	EN ISO 16000-9 UNI EN ISO 16000-9:2006 + ISO 16000-6:2011 US Z 2801:2010 Antimicrobial activity after 24h @ 35C (EG) 1907/2006 (REACh) Article 33 "substances of very high concern" 2011/65/EU (RoHS), appendix II (including amendment Contains no restricted substances

Forged in Italy with the finest materials, **RAUVISIO noir** monotonic matte surface retains all of its elemental properties while delivering unwavering resilience and richly uninhibited elegance. The deeply light-absorbent surface independently heals micro-scratches. Ultra-low in VOCs and phenol-free, it minimizes chemicals indoors, while its antimicrobial and hydro-repellent properties make it suitable for food contact.

RAUVISIO noir is offered as laminates, boards and edgeband or fabricated panels and cabinet doors. Panels and doors are crafted of an MDF or particle board core and finished with REHAU LaserEdge for a monolithic effect that rivals a solid surface. This versatile matte is also available in the **RAUVISIO noir** compact, a 12 mm thick solid-core panel for vertical and horizontal applications. With intensely rich hues and real-world grit, this understated surface lays a refined foundation for even the most exuberant design.

RAUVISIO noir compact 29

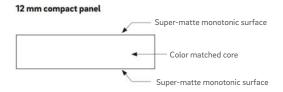
RAUVISIO noir compact

Modernize horizontal and vertical surfaces including countertops, doors or partitions with a stunning monotonic matte look using **RAUVISIO** noir compact.










Material options

Panel specifications	
Appearance	Super-matte
Application	Worktop, countertop, partition
Design style	Modern, contemporary
Construction	Solid core, balanced panel made of synthetic thermosetting resins
Sheet size	51 x 120 in (1300 x 3050 mm)
Face material	Super-matte monotonic surface, multiple colors
Back material	Super-matte monotonic surface, matching colors
Core	Color matched core
Thickness	15/32 in (12 mm)





RAUVISIO noir compact After Dark

Sheet specifications

RAUVISIO noir compact is a 12 mm thick solid core panel that is made of synthetic thermosetting resins. This balanced panel has identical super-matte surfaces on both sides with a color matched core.

Cleaning and care

Clean with a damp microfiber cloth and mild soap if needed. RAUVISIO noir compact is resistant to most chemicals and solvent-based cleaners, but harsh chemicals should be avoided. Do not use brushes or scouring pads. REHAU is not responsible for any damage done by abrasive cleaning products or procedures.

Protective coat


A protective peel coat is applied to the top and bottom surfaces. Do not expose peel coat to direct sunlight before removal. Remove promptly after installing cabinet but prior to mounting decorative hardware. To remove peel coat, use rubber fingertips or our peel coat removal tool.

na.rehau.com/noir-compact



Blend resilience and softness.

By diffusing light and giving elements around it vivid definition, **RAUVISIO shade** super-matte PET surface unveils a space as a work of art. Its powdery finish makes its mark as a far-reaching surface area. Allow soft to recede to the background or define the foreground of your boutique, reception or workspace. Whatever your focus, bring your subject into light.







Left: RAUVISIO shade Dark Grey Above left: RAUVISIO shade White & Dark Grey

Unbound shades.

This new blurred and shaded line broke conventions of the past. Notions of line as something that contained, restricted and bound were replaced by an invisible line whose hints created faint color hues. These new techniques inspired poets and writers to challenge their binary notions and reinvent a third way, a more ambiguous way that was truer to real life. These soft and hazy undertones made what laid on top more vibrant. It gave an intimate feeling, brought out a warmth in its subjects that created a striking real-life effect. This concept plays out when **RAUVISIO shade** brings an augmented softness to your designs, going beyond boundary, diffusing light, giving the elements around it vivid definition.

This palette of neutral hues allows you to soften your living space and place an emphasis on the elements that matter to you most. Choose a hue that's already a classic.





34 RAUVISIO shade RAUVISIO shade

Finished door & component options

Profile specifications

•	
Appearance	Matte
Door style	Slab and shaker
Design style	Modern, contemporary
Construction	Colored PET film laminated to MDF core, REHAU LaserEdge
Shaker stiles and rails	3 in (76.2 mm), custom widths also available
Face material	PET film, multiple colors
Back material	Melamine, matching color
Edgeband	REHAU LaserEdge, matching color
Core	MDF or particle board
Board thickness	3/4 in (19.3 mm)

Cabinet door size parameters*

Minimum slab	3 x 5 in (76.2 x 127 mm)	
Maximum slab	47 x 109 in (1193.8 x 2768.6 mm)	
Minimum shaker	8-7/8 in W x 11 in H (225.4 mm W x 279.4 mm H)	
Maximum shaker	30 in W x 65 in H (762 mm W x 1651 mm H)	

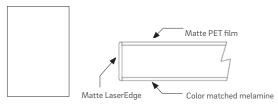
Edgebanding profile

Top edge	1.0 mm radius
Bottom edge	1.0 mm radius
Edgeband finish	Elegant matte, color matched

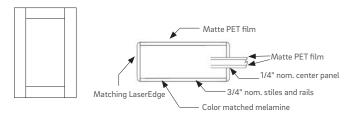
Accessory products

1/4 in. thick components	Cut-to-size with raw edges
--------------------------	----------------------------

Slab profile



Shaker profile



Material options

Board specifications*

Doard Specifications	
Construction	Colored PET film laminated to MDF core
Face material	PET film, multiple colors
Back material	Melamine, matching color
Core	MDF or particle board
Size	48 x 110 in x 19.3 mm
Edgebanding options	
ABS	15/16 in x 1.0 mm x 100 M
ABS LaserEdge	15/16 in x 1.2 mm x 100 M

^{*}Starting May 2024 board sizes will be updated. See page 99 for updated sizes.

Features & benefits

- Soft touch finish
- Scratch, fingerprint and bacteria resistant
- Excimer lacquering for increased durability
- Superior UV
- Low light reflectivit
- Value-engineered option for large commercial projects

Cleaning and care

Clean with a damp microfiber cloth and mild soap if needed. While the surface is scratch resistant, it should never be dry-wiped. Avoid abrasive cleaners, solvent-based cleaners and harsh chemicals. Do not use paper towels, brushes or scouring pads. REHAU is not responsible for any damage done by abrasive cleaning products or procedures.

Protective coat

A protective peel coat is applied to the top of the matte surface. Do not expose peel coat to direct sunlight before removal. Remove promptly after installing cabinet but prior to mounting decorative hardware. To remove peel coat, use rubber fingertips or our peel coat removal tool.

na.rehau.com/shade

RAUVISIO shade 37 **36** RAUVISIO shade

Material properties & performance


Visual characteristics				
	Test standard	Requirements	Result	
Surface gloss level	ALFA AW A16/10	-	3 +/-1 GLE	
Color	AMK-MB-009, 09/2011	No significant changes to master sample	Pass	
Surface	AMK-MB-009, 09/2012	Uniform surface, no defects visible from 0.7m	Pass	
Lightfastness	DIN EN ISO 4892-2 Art B (behind window glass)	Assessment according to blue scale	5 (except part 5, use method B indoor)	
	Assessment according to DIN EN ISO 105 A02	Assessment according to blue scale	≥ Level 4	
Surface properties				
Chemical resistance	DIN 68861/T1	Matte: 1B	1B	
Scratch-resistance UNI EN 438/25		-	Rating 3. 2N faint marks, 4N continuous scratch	
Micro-scratch resistance	IHD-W-466 (Art. A)	Matte: Class 2	Hoffman test: 5N	
Resistance to surface wear EN 438-2.10		Initial point	4	
Material properties				
Top laminate raw density	DIN EN 323	-	1.35g/cm ³	
Formaldehyde emissions	EN 622 and TSCA Title VI	Class E1: < 0.09 PPM TSCA: < 0.11 PPM	E1/CARBII/TSCA Title VI	
Environmental				
Indoor air comfort - Ultra low VOC	RAL-GZ 430	Less than 3 mg/m ³ TVOC after 3 days, less than 0.4 mg/m ³ after 28 days	Pass (0.0mg/m³)	

The solid-extruded **RAUVISIO** shade super-matte PET surface offers superior durability with a thickness 4 to 5 times that of clear PET film or lacquered melamine. Its UV-cured excimer lacquer provides low-light reflectivity, impact and fingerprint resistance and a soft super-matte finish. RAUVISIO shade is laminated to an MDF or particle board core that is CARB2, TSCA Title VI certified. Offered as boards and edgeband or fabricated panels and cabinet doors with perfectly matched REHAU LaserEdge, this surface brings unbound soft resilience to your project.



RAUVISIO shade White

Crown your design in polished perfection, and be a cut above the crowd with **crystal.**



Mine a gem as rare as you.

RAUVISIO crystal acrylic surface, found in its polished and natural finishes, brings cemented energy to achieve a rarified luster. The lightweight, yet durable polymer surface creates a deep and multifaceted aesthetic when finished with beveled REHAU LaserEdge technology. From its sleek cool facets to its color play, uncover radiant and deeply personal spaces with **RAUVISIO crystal**.







Left: RAUVISIO crystal Marmo Bianco & Fumo natural Above: RAUVISIO crystal Bianco polished

A surface that fascinates.

Our fascination with crystals, their origins, strength and composition, dates back to the beginning of civilization when our ancestors believed these formations contained healing powers, sometimes even deities, within them. Their cool-to-touch slick surface, dazzling glimmer and multifaceted reflection keep us mesmerized.

Stones in all finishes have a certain enchantment that draw passers-by in. For some, the gritty finish of raw gems isn't lackluster; it's laconic. For others, the slick polished state of a gem unlocks the colorful fire subdued within. Offered in polished and natural finishes, **RAUVISIO crystal** transitions seamlessly between sleek reflective gloss and powdery matte to create a singular reality in your space.

Diamond collection

Bianco	polished	V2778	Perla	polished	V2892	Zucchero*	polished	1923L

Vermarine collection

Menta	polished	1684L	Sabbia	polished	1687L	Nebbia	polished	1910L
				natural	1703L		natural	1911L

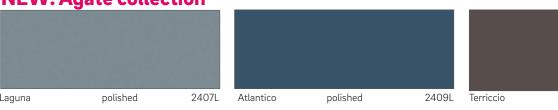
Obsidian collection



Mineral collection



NEW! Agate collection









44 RAUVISIO crystal 45

Finished door & component options

Profile specifications

Appearance	Polished (gloss) or natural (matte) in solid color or stone inspired
Door style	Slab and shaker with glass insert or frame only
Design style	Modern, contemporary
Construction	PUR laminated face and back, REHAU LaserEdge
Face material	Two-layer polished (gloss) or natural (matte), multiple colors
Back material	Balancing sheet, matching color
Edgeband	REHAU LaserEdge, matching color
Core	Super-refined MDF
Board thickness	3/4 in (19 mm)

Cabinet door size parameters*

Minimum slab	3 x 5 in (76.2 x 127 mm)
Maximum slab	50 x 109 in (1270 x 2768.6 mm)
Minimum shaker (frame only)	8-7/8 in W x 11 in H (225.4 mm W x 279.4 mm H)
Maximum shaker (frame only)	30 in W x 65 in H (762 mm W x 1651 mm H)
Maximum slab for RALIVISIO crystal Decorative Mirror	47 v 95 in (1194 v 2413 mm)

Edgebanding profile

Top edge	1.3 mm radius or 45° 3 x 3 mm chamfer (radius only for shaker doors)
Bottom edge	1.3 mm radius
Finish polished	Duo-design or mirror gloss, color matched
Finish natural	Elegant matte, color matched

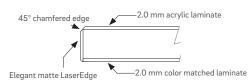
Accessory products

Backsplash	Thickness 5/32 in (4 mm) Cut-to-size up to 50 x 109 in (1270 x 2770 mm)
Integrated handle	1-17/64 and 5/64 in (32 and 2 mm)
Appliance end panels	1.5 in thick panel, up to 4 ft W x 9 ft H

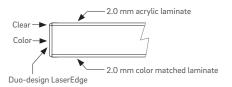
Slab profile



Polished or natural bevel edge profile



Polished radius edge profile



Natural radius edge profile



Material options

Board specifications*

•	
Construction	PUR laminated face and back
Face material	Two-layer polished (gloss) or natural (matte)
Back material	Balancing sheet, matching color
Core	Super-refined MDF
Size	51 x 110 in x 19 mm
RAUVISIO crystal Decorative Mirror size	48 x 110 in x 19 mm

Laminate specifications

Construction	Two-layer acrylic polished (gloss) or natural (matte)
Material	Acrylic
Size	51 x 110 in x 2.0 mm

Edgebanding options

Lagesarianig options	
ABS Mirror gloss or Elegant matte	23 x 1.0 mm x 100 M
ABS Mirror gloss or Elegant matte LaserEdge	23 x 1.2 mm x 100 M
ABS Duo-edge LaserEdge	23 x 1.5 mm x 100 M

^{*}Starting May 2024 board sizes will be updated. See page 99 for updated sizes.

Features & benefits

- Completely unique visual depth and reflective quality
- Scratch resistar
- Chemical and stain resistant
- Easy to clean with microfiber towels
- Take notes or write tasks with whiteboard
 markers (polished) or chalk (patural)
- Cut and processed with woodworking tools
- 10x more break resistant than real glass
- 50% lighter than real glass

Cleaning and care

Clean with a damp microfiber cloth and mild soap if needed. RAUVISIO crystal has a very hard, scratch-resistant finish. Avoid abrasive cleaners, solvent-based cleaners and harsh chemicals. Do not use paper towels, brushes or scouring pads. REHAU is not responsible for any damage done by abrasive cleaning products or procedures.

Protective coat

A protective peel coat is applied to the top of the surface, as well as to the edgebanded sides. Do not expose peel coat to direct sunlight before removal. Remove promptly after installing cabinet but prior to mounting decorative hardware. To remove peel coat, use rubber fingertips or our peel coat removal tool.

na.rehau.com/crystal

46 RAUVISIO crystal **47**

Material properties & performance

Visual characteristics	Test standard	Requirements	Result
Surface gloss level	AMK-MB-009, 09/2010	60° measurement	High-gloss: > 85 GLE Matte: < 6 GLE
Color	AMK-MB-009, 09/2011	No significant changes to master sample	Pass
Surface	AMK-MB-009, 09/2012	Uniform surface, no defects visible from 0.7m	Pass
Lightfastness	DIN EN ISO 4892-2 Art B (behind window glass)	Assessment according to blue scale	≥ Level 7
	Assessment according to DIN EN ISO 105 A02	Assessment according to blue scale	≥ Level 4
Surface properties			
Chemical resistance	DIN 68861/T1	High-gloss: 1A Matte: 1B	High-gloss: 1A Matte: 1B
Scratch-resistance	DIN 68861/T4	High-gloss: 4D Matte: 4C	High-gloss: 4D Matte: 4C
Micro-scratch resistance	IHD-W-466 (Art. A)	High-gloss: Class 1 Matte: Class 2	Test A: max 5% Test B: Class 5
Performance in dry heat	68861/T7/ DIN EN 12722 DIN CEN TS 16209	Stress group min: 7D Class C	No change at 70C No change at 100C
Performance in moist heat	68861/T8/ DIN EN 12721	Stress group min: 8B	No change at 70C
Cross hatch test	DIN EN ISO 2409	GT 0-1	OK
Performance in water vapor	DIN 438-2.14	Level 5: No changes	OK
Flexural modulus of elasticity	DIN EN ISO 178	-	3080 N/mm2
Flexural strength	DIN EN ISO 178	-	98 N/mm2
Impact strength	DIN EN ISO 179-1	-	11 kJ/m2
Linear thermal coefficient of expansion	IOS 11359-2	'-40C+20C +10C+40C +20C+80C	0.0000590 0.0000667 0.0000754
Material properties			
Top laminate raw density	DIN EN 323	-	1.18g/cm ³
Balancing sheet raw density	DIN EN 323	-	1.16g/cm ³
Fire behavior	DIN 4102/1	-	B2 (normal combustibility)
Flame spread index	ASTM E84	Class C: 76-250	180
Smoke developed index	ASTM E84	Class A, B, C: 0-450	750
Material unit/Sand content	Residue on ignition	-	≤1%
Shore hardness D	DIN ISO 7619-1	-	91 ± 3
Vicat softening temperature	DIN EN ISO 306 - Art B50	-	≤99C
Formaldehyde emissions	EN 622 and TSCA Title VI	Class E1: < 0.09 PPM TSCA: < 0.11 PPM	E1/CARBII/TSCA Title VI
Impact resistance large diameter ball	EN 438-2.21	Drop height	11kJ/m2 per DIN EN ISO 179-1

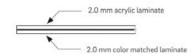
Finished component tests (AMK Kitchen Tests)	Test standard	Requirements	Result
Temperature resistance	AMK-MB-001	Pass	Pass
Infiltration of water vapor	AMK-MB-005 module 1	Pass	Pass
Humid climate resistance	AMK-MB-005 module 2	Pass	Pass
Alternating climate resistance	AMK-MB-005 module 3	Pass	Pass
Long-term heat storage: 4 weeks at 50C	Assessment after 24 hrs	Pass	Pass
Environmental			
Forest Management Certification	-	-	PEFC certification
Indoor air comfort - Ultra low VOC	RAL-GZ 430	Less than 3 mg/m³ TVOC after 3 days, less than 0.4 mg/m³ after 28 days	Pass (0.0mg/m³)
REACh	(EG) 1907/2006 (REACh) Article 33	Contains less than 0.1% of any "substances of very high concern"	Pass
RoHS	2011/65/EU (RoHS), appendix II (including amendment 2015/863/EU 31MAR2015)	Contains no restricted substances	Pass

The mystique of **RAUVISIO crystal** acrylic surface is its stone-hard 2 mm clear acrylic top layer that creates intense reflectivity, entrancing optical depth with crisp facets and superb UV- and scratch-resistance. With natural and polished finishes, designs from mineral to mirror, board and slim configurations, **RAUVISIO crystal** is our most versatile line.

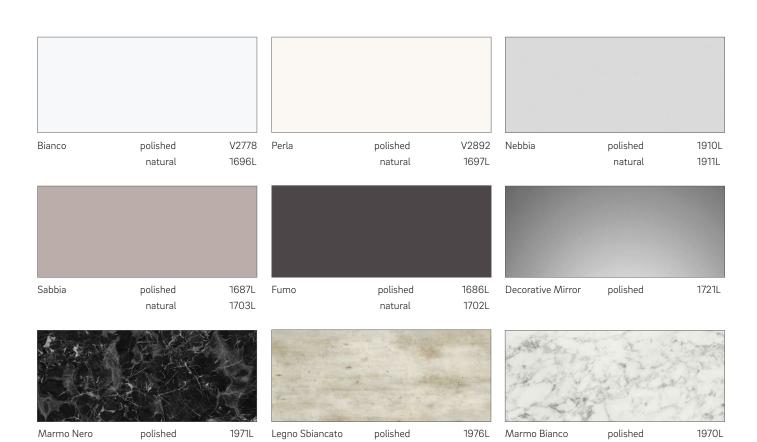
This surface is offered as boards, 4 mm wall panels and edgeband or fabricated panels and cabinet doors. On boards, panels and doors, the crystal laminate and a color-matched balancing backer are applied using PUR glue to an MDF core that is CARB2, TSCA Title VI certified. Panels and doors are finished with perfectly matched REHAU LaserEdge, then beveled for a convincing replication of back-painted or frosted cut glass. At 50% lighter and 10 times more break resistant than real glass, yet as easy to work with as engineered wood, **RAUVISIO crystal** is a gem of a surface you'll mine time-and-again.

RAUVISIO crystal slim

RAUVISIO crystal slim™ allows for a wide range of applications, including kitchen or bath backsplash, shower walls, partition walls or fillers. Use with matching RAUVISIO crystal cabinet doors as a reflective accent.



50% lighter panels allow for flexible design and ease of installation on site.



Material options

Panel specifications

Application	Backsplash, wall panel
Thickness	5/32 in (4 mm)
Sheet size	51 x 110 in (1300 x 2800 mm)
RAUVISIO crystal Decorative Mirror sheet size	48 x 96 in (1219.2 x 2438.4 mm)
Face material Two-layered polished (gloss) or natural (matte), multiple colors	

See RAUVISIO crystal for testing information

Sheet specifications

RAUVISIO crystal slim is a 2 mm thick clear acrylic laminate, the bottom 0.4 mm is colored and the top 1.6 mm is clear. The 2.0 mm thick backer laminate is a solid matching color 2 mm thick layer. The total thickness is 4 mm. Because RAUVISIO crystal slim does not have a wood core, it is water resistant and can be used in a wet environment.

Applications

RAUVISIO crystal slim is a great, modern alternative to use instead of glass in the kitchen and bathroom. It can serve as a backsplash, decorative wall panel or a shower wall cladding. Please note that if using RAUVISIO crystal slim as a backsplash behind a gas cooktop, it must be at least 12 in (304.8 mm) from an open flame. If this is not possible, we suggest installing a flame retardant material directly behind the cooktop. Reference the RAUVISIO crystal Technical Guide for more information.

Cleaning and care

Clean with a damp microfiber cloth and mild soap if needed. RAUVISIO crystal slim has a very hard, scratch-resistant finish. Avoid abrasive cleaners, solvent-based cleaners and harsh chemicals. Do not use paper towels, brushes or scouring pads. REHAU is not responsible for any damage done by abrasive cleaning products or procedures.

Protective coat

A protective peel coat is applied to the top of the glass surface. Do not expose peel coat to direct sunlight before removal. Remove promptly after installing RAUVISIO crystal slim. To remove peel coat, use rubber fingertips or our peel coat removal tool.



RAUVISIO crystal slim Decorative Mirro

Bring the outside in with **natural** surfaces.

RAUVISIO terra

Touch the forest guilt free.

RAUVISIO terra soft, textured HPL surface weaves the softness of the forest floor with the resilience of an ancient tree. Regardless of the season, this deeply textured surface delivers all-round durability with an authentic wood look and feel. Climb that higher branch to nurture your full breath of creativity.









Left: RAUVISIO terra East Elm Above: RAUVISIO terra Harvest Waln

Immerse yourself in the forest.

RAUVISIO terra was created with the sensitivity and wonder we once carried as children exploring our surroundings in the natural world. Using the sun as our guide, pitch a tent under the stars, meditate at the foot of an ancient tree and commune with the spirits of the forest found buzzing, crawling and flapping all around you.

Midday collection









Evenfall collection

NEW! Sundial Oak









Twilight collection









NEW! Midsummer Elm

3139L Northern Oak

2637L

Whiskey Oak

Loft Oak

Daybreak collection












3137L Coastal Oak

2628L

East Elm

4548 Mountain Oak



56 RAUVISIO terra RAUVISIO terra 57

Finished door & component options

Profi	le spec	ificat	ions

1 Torne specifications		
Appearance	Natural wood	
Door style	Slab, siena and shaker	
Design style	Modern, transitional	
Construction	PVA or PUR laminated face and back, REHAU LaserEdge	
Shaker stiles and rails	3 in (76.2 mm), custom widths also available	
Siena stiles	3 in (76.2 mm)	
Face material	Deep embossed HPL, multiple colors	
Back material	Deep embossed HPL, matching color	
Edgeband	REHAU LaserEdge, matching color	
Core	MDF or particle board	
Grain direction	Choose vertical or horizontal	
Board thickness	3/4 in (19.5 mm)	

Cabinet door size parameters

Minimum slab	3 x 5 in (76.2 x 127 mm)
Maximum slab	50 x 119 in (1270 x 3022.6 mm)
Minimum shaker	8-7/8 in W x 11 in H (225.4 mm W x 279.4 mm H)
Maximum shaker	30 in W x 65 in H (762 mm W x 1651 mm H)
Minimum siena	11 in W x 6 in H (152.4 mm W x 279.4 mm H)
Maximum siena	50 in W x 60 in H (1270 mm W x 1524 mm H)

Edgebanding profile

Top edge	1.0 mm radius	
Bottom edge	1.0 mm radius	
Edgeband finish	Textured, color matched	

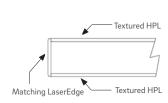
Accessory products

1/4 in. thick components	Cut-to-size with raw edges
Integrated handle	1-17/64 and 5/64 in (32 and 2 mm)
Floating shelves	22 to 96 in (558.8 to 2438.4 mm) wide
Appliance end panels	1.5 in thick panel, up to 4 ft W x 9 ft H

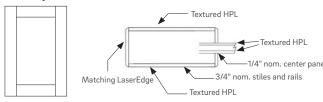
Siena profile Slab profile







Shaker profile



Material options

Board specifications

Construction	PVA or PUR laminated face and back
Face material	Deep embossed HPL, multiple colors
Back material	Deep embossed HPL, multiple colors
Core	MDF or particle board
Size	51 x 120 in x 19.5 mm

Laminate specifications

Construction	Deep embossed HPL, multiple colors
Material	HPL
Size	51 x 120 in x 0.9 mm

Edgebanding options

ABS	15/16 in x 1.0 mm x 600 ft	
ABS LaserEdge	15/16 in x 1.2 mm x 600 ft	
ABS	43 x 1.0 mm x 100 M	

Features & benefits

- Soft touch finish

Clean with a damp microfiber cloth and mild soap if needed. While the matte textured surface is scratch resistant, it should never be dry-wiped. Solvent-based cleaners and harsh chemicals should be avoided. Do not use brushes or scouring pads. REHAU is not responsible for any damage done by abrasive cleaning products or procedures.

Protective coat

There is no protective peel coat on RAUVISIO terra products.

na.rehau.com/terra

RAUVISIO terra 59 58 RAUVISIO terra

Material properties & performance

	Test standard	Requirements	Result
Surface	AMK-MB-009, 09/2012	Uniform surface, no defects visible from 0.7m	Pass
Lightfastness	DIN EN ISO 4892-2 Art B (behind window glass)	Assessment according to blue scale	≥ Level 6

Assessment according to DIN EN ISO 105 A02	Assessment according to blue scale

Surface	properties

Visual characteristics

Surface properties			
Chemical resistance	DIN 68861/T1	High-gloss: 1A Matte: 1B	1B
Resistance to surface wear	EN 438-2.10	Initial point	Initial point: > 200 rev Wear value: > 350 rev
Performance in dry heat	EN 438-2.16	-	≥4
Performance in moist heat	68861/T8/ DIN EN 12721	Stress group min: 8B	≥4
Performance in water vapor	DIN 438-2.14	Level 5: No changes	≥4
Impact resistance large diamter ball	EN 438-2.21	Drop height Indentation diameter	11 kJ/m2
Linear thermal coefficient of expansion	IOS 11359-2	'-40C+20C +10C+40C	Longitudinal: < 0.55%

+20C....+80C

≥ Level 4

Transverse: < 1.05%

Material properties

Top laminate raw density	DIN EN 323	-	1.35g/cm3
Fire behavior	DIN 4102/1	-	Standard: Class B Fire resistant: Class A
Flame spread index	ASTM E84	Class A: 0-25 Class B: 26-75 Class C: 76-250	Standard: 45 Fire resistant: 0
Smoke developed index	ASTM E84	Class A, B, C: 0-450	Standard: 80 Fire resistant: 35
Formaldehyde emissions	EN 622 and TSCA Title VI	Class E1: < 0.09 PPM TSCA: < 0.11 PPM	E1/CARBII/TSCA Title VI

Environmental

Phenol	EN ISO 16000-9	Phenol content in resin	Phenol free
Indoor air comfort - Ultra low VOC	RAL-GZ 430	Less than 3 mg/m³ TVOC after 3 days, less than 0.4 mg/m³ after 28 days	Pass (0.0mg/m³)

RAUVISIO terra soft, textured HPL surface brings the wonder of the outdoors in with double-sided, seamless boards that stand the test of time. The engineered surface provides superior impact- and chip-resistance compared to TFL and melamine and is even more durable than real wood.

RAUVISIO terra is offered as laminates, boards and edgeband or fabricated panels and cabinet doors with perfectly matched REHAU LaserEdge. Fabricated components are supplied with an MDF or particle board core, laid up with PVA glue for a refined finish. From daybreak to twilight, immerse yourself in the changing colors of the forest.



RAUVISIO terra Loft Oak

RAUVISIO ingrain en & Bath Business product award winner 2023 7th Annual GRAY Awards Finalist

Entice the senses.

RAUVISIO ingrain wood fiber laminate surface combines natural wood fibers with synchronized etching for a luxurious veneer aesthetic. Its distinctive combination of fibers and dimensional gloss channels light and contrast in such high definition that it demands a second, even third glance. Step into the grain with one of our immersive patterns to deliver an atmosphere of eco-conscience luxury to your next designed space.







Left: RAUVISIO ingrain Nomad Oak Above: RAUVISIO ingrain Seaside Pine

Seek out pattern.

We have been mesmerized by patterns, colors and textures since our most primitive days. Our mind is hardwired to seek patterns so that we can make sense of the world by creating categories for things: Harmful or helpful? Dangerous or safe? Appealing or unappealing? Once we have categorized something and found it to be more than agreeable, we want to make it ours and share it with others.

While many have tried to replicate wood, **RAUVISIO** ingrain delivers, exceptionally. Harness the power of this precise etching technology and its capacity to span a wide range of applications to create captivating natural spaces. From door to wall to ceiling, RAUVISIO ingrain captures the light, contrast and grain pattern in such high definition that it demands a second, even third glance. Take your peacocking to the next level: Pick one of our 15 hyper-realistic colors in this exclusive finish.

Timeless collection











Horizon collection



Seaside Pine

Cognac Pine



1823 Milestone Maple

1826 Whispering Walnut



1502 Nomad Oak





Atmosphere collection














64 RAUVISIO ingrain

Finished door & component options

Profile specifications

Appearance	Wood veneer	
Door style	Slab and shaker	
Design style	Modern, contemporary	
Shaker stiles and rails	3 in (76.2 mm), custom widths also available	
Construction	PUR laminated face and back, REHAU LaserEdge	
Face material	Wood fiber laminate, multiple colors	
Back material	Wood fiber laminate, matching color	
Edgeband	Duo-gloss REHAU LaserEdge, matching color	
Core	Particle board	
Grain direction	Choose vertical or horizontal	
Board thickness	3/4 in (19.5 mm)	

Cabinet door size parameters

Minimum slab	3 x 5 in (76.2 x 127 mm)	
Maximum slab	48 x 119 in (1220 x 3022.6 mm)	
Minimum shaker	8-7/8 in W x 11 in H (225.4 mm W x 279.4 mm H)	
Maximum shaker	30 in W x 65 in H (762 mm W x 1651 mm H)	

Edgebanding profile

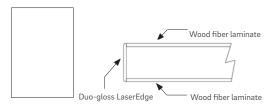
Top edge	1.0 mm radius	
Bottom edge	1.0 mm radius	
Edgeband finish	Duo-gloss, color matched	

Accessory products

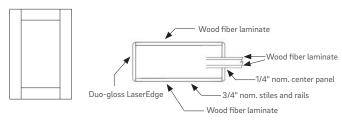
PSA laminate	24 x 96 in (609.6 x 2438.4 mm)	
1/4 in. thick components Cut-to-size with raw edges		
Integrated handle	1-17/64 and 5/64 in (32 and 2 mm)	
Appliance end panel 1.5 in thick panel, up to 4 ft W x 9 ft H		

RAUVISIO ingrain is designed for vertical applications, however it can be used in light-duty horizontal applications. It cannot be used for worktops, countertops, in bathrooms or other humid areas.

Slab profile



Shaker profile



Material options

Board specifications

Construction PUR laminated face and back		
Face material Wood fiber laminate, multiple colors		
Back material Wood fiber laminate, multiple colors		
Core Particle board		
Size	49 x 121 in x 19.5 mm	

Laminate specifications

Construction	Continuous Pressure Laminate (CPL)	
Material	Wood fiber laminate	
Size	49 x 120 in x 0.5 mm	

Edgebanding options

5		
ABS	15/16 in x 1.0 mm x 600 ft	
ABS LaserEdge	15/16 in x 1.2 mm x 600 ft	
ABS	43 x 1.0 mm x 100 M	

Features & benefits

- High-definition print
- 3x thicker than melamin
- High-performing, sustainable surface
- Made of natural cellulose fibers
- Free of melamine resins, formaldehyde phenol and solvents
- Double-sided finished panel or cabinet doo

Cleaning and care

Clean with a cotton dish towel and mild soap if needed. Avoid abrasive cleaners, solvent-based cleaners and harsh chemicals. Do not use brushes or scouring pads. REHAU is not responsible for any damage done by abrasive cleaning products or procedures.

Protective coat

There is no protective peel coat on RAUVISIO ingrain products.

na.rehau.com/ingrain

Material properties & performance

Visual	l chara	cterist	CS

Visual characteristics			
	Test standard	Requirements	Result
Lightfastness	DIN EN ISO 4892-2 Art B (behind window glass)	Assessment according to blue scale	≥ Level 6
	Assessment according to DIN EN ISO 105 A02	Assessment according to blue scale	≥ Level 4
Surface properties			
Scratch-resistance	DIN 68861/T4	-	D/C result, per UNI EN 15186:2012, method B
Micro-scratch resistance	IHD-W-466 (Art. A)	-	Abrasion Resistance: D/C result, per UNI EN 15185:2011
Performance in dry heat	68861/T7/ DIN EN 12722 DIN CEN TS 16209	Stress group min: 7D Class C	C/A result, per EN 12722:2013
Performance in moist heat	68861/T8/ DIN EN 12721	Stress group min: 8B	C/B result, per EN 12721:2013
Material properties			
Fire behavior	DIN 4102/1	-	B2 (normal combustibility)
Formaldehyde emissions	EN 622 and TSCA Title VI	Class E1: < 0.09 PPM TSCA: < 0.11 PPM	E1/CARBII/TSCA Title VI
Environmental			
Phenol	EN ISO 16000-9	Phenol content in resin	Phenol free
Indoor air comfort - Ultra low VOC	RAL-GZ 430	Less than 3 mg/m³ TVOC after 3 days, less than 0.4 mg/m³ after 28 days	Class A+
	UNI EN ISO 16000-9:2006 + ISO 16000-6:2011	Less than 5 μg/m³ Total Volatile Organic Compounds	Class A+


RAUVISIO ingrain wood fiber laminate is cellulose fibers derived from wood pulp bonded using vegetable-based adhesives, resulting in a high-performing, sustainable surface. Free of melamine resins, formaldehyde, phenol and solvents, the laminate is offered as pressure sensitive adhesive (PSA) laminates, boards and edgeband or fabricated panels and cabinet doors. The PSA laminate is extremely flexible, making it ideal for vertical design elements, including curved walls and soft 3D applications, and suitable for cabinet refacing.

Crafted in Italy, the wood-fiber paper is applied stateside to a particle board core using PUR glue and finished with REHAU LaserEdge duo-gloss technology. By combining color, gloss and embossing patterns, this next-generation edge seamlessly continues the heightened sensory experience of the wood-fiber surface. Lose yourself in the definition of **RAUVISIO ingrain**.



RAUVISIO ingrain Acacia Oa

Achieve a crisp, modern look with **metallic.**



Cast in refinement.

RAUVISIO ferro metallic PET surface. From all directions, eyes catch the warm or cool tones of this metal-inspired material. Glide your fingertips along its double-sided contours without leaving a trace.







Left: RAUVISIO ferro Gilded Arrow Above: RAUVISIO ferro Empire Skyline

Metro Motion

Everlasting colors.

From the rings around our fingers to the ways we get to our favorite places, metals have shaped our lifestyles. As our knowledge of smelting grew, we were able to create stronger, more durable metals. The humble origins of metals and the emergence of master metalsmiths have allowed for us to continue to enjoy all the ways metals bring refinement, elegance and value into our lives. When we wed, those pieces of metal exchanged, forged in smoldering flame, represent something everlasting and eternal. From antiquity to modernity, metals have shaped our way of living at every turn. By building on this rich history of metals, **RAUVISIO ferro** adds elegant timeless touches to interiors.

Select from colors that represent the immortal. RAUVISIO ferro colors each denote a period in time that is fused intrinsically with our advancement as a modern society. Weigh in on the smooth and stately colors that transport you from carriage to car in the blink of an eye.






Empire Skyline

2264L





2266L



Finished door & component options

Profile specifications

Appearance	Metal	
Door style	Slab	
Design style	Modern, contemporary	
Construction	PUR laminated PET face and back, REHAU LaserEdge	
Face material	UV-cured PET, multiple colors	
Back material	UV-cured PET, matching color	
Edgeband	REHAU LaserEdge, matching color	
Core	MDF or particle board	
Board thickness	23/32 in (18.6 mm)	

Cabinet door size parameters*

Minimum	3 x 5 in (76.2 x 127 mm)
Maximum	50 x 109 in (1193.8 x 2768.6 mm)

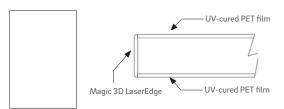
Edgebanding profile

1.0 mm radius
Magic 3-D LaserEdge, color matched

Accessory products

Integrated handle	1-17/64 and 5/64 in (32 and 2 mm)
-------------------	-----------------------------------

Slab profile



Material options

Board specifications*

Dour a specifications		
Construction	PUR laminated PET face and back	
Face material	UV-cured PET, multiple colors	
Back material	UV-cured PET, multiple colors	
Core	MDF or particle board	
Size	51 x 110 in x 18.6 mm	
Edgebanding options		
PMMA	23 x 1.0 mm x 100 M	
PMMA LaserEdge	23 x 1.2 mm x 100 M	

^{*}Starting May 2024 board sizes will be updated. See page 99 for updated sizes.

Features & benefits

- Soft touch finish

- Solid PET with no delamination

Cleaning and care

Clean with a damp microfiber cloth and mild soap if needed. Avoid abrasive cleaners, solvent-based cleaners and harsh chemicals. Do not use paper towels, brushes or scouring pads. REHAU is not responsible for any damage done by abrasive cleaning products or procedures.

Protective coat

A protective peel coat is applied to the top and bottom surfaces. Do not expose peel coat to direct sunlight before removal. Remove promptly after installing cabinet but prior to mounting decorative hardware. To remove peel coat, use rubber fingertips or our peel coat removal tool.

na.rehau.com/ferro

76 RAUVISIO ferro **77**

Material properties & performance

Visual characteristics

Visual characteristics	Test standard	Requirements	Result
Color	AMK-MB-009, 09/2011	No significant changes	Pass
Surface	AMK-MB-009, 09/2012	Uniform surface, no defects visible from 0.7m	Pass
Lightfastness	DIN EN ISO 4892-2 Art B (behind window glass)	Assessment according to blue scale	≥ Level 6
	Assessment according to DIN EN ISO 105 A02	Assessment according to blue scale	≥ Level 4
Surface properties			
Chemical resistance	EN 12720	-	5
Scratch-resistance	DIN 68861/T4	-	4F
Micro-scratch resistance	IHD-W-466 (Art. A)	High-gloss: Class 1	DIN CEN TS 1611 process A: 8% change in gloss level. Process B: Class 4
Resistance to surface wear	EN 438-2.10	Initial point	Class 4
Performance in dry heat	68861/T7/ DIN EN 12722 DIN CEN TS 16209	Stress group min: 7D Class C	7B 140C
Performance in moist heat	68861/T8/ DIN EN 12721	Stress group min: 8B	8A 100C
Material properties			
Fire behavior	DIN 4102/1	-	B2 (normal combustibility)
Flame spread index	ASTM E84	Class C: 76-250	185
Smoke developed index	ASTM E84	Class A, B, C: 0-450	170
Formaldehyde emissions	EN 622 and TSCA Title VI	Class E1: < 0.09 PPM TSCA: < 0.11 PPM	E1/CARBII/TSCA Title VI
Environmental			
Indoor air comfort - Ultra low VOC	RAL-GZ 430	Less than 3 mg/m³ TVOC after 3 days, less than 0.4 mg/m³ after 28 days	Pass (0.0mg/m³)
REACh	(EG) 1907/2006 (REACh) Article 33	Contains less than 0.1% of any "substances of very high concern"	Pass
RoHS	2011/65/EU (RoHS), appendix II (including amendment 2015/863/EU 31MAR2015)	Contains no restricted substances	Pass

Celebrating the elemental power of forged metal, **RAUVISIO ferro** metallic PET surface is highly touchable and elegant. Comprising inseparable layers of metallic color, secured between transparent layers, finished with a lacquered metallic print, this surface offers rich color and depth perspective for an enduring like-new appearance. More resilient than metal foil laminates, which can easily pierce or dent, the solid PET composition is suitable for high-moisture environments and exceptionally resistant to fingerprints, scratches, stains and mold.

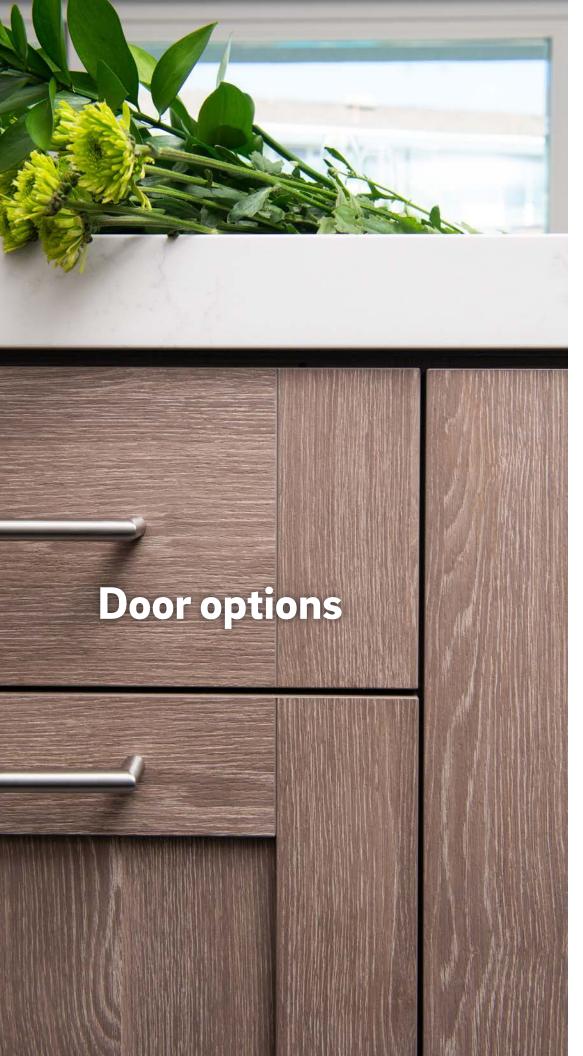
Offered as boards and edgeband or fabricated panels and cabinet doors, **RAUVISIO ferro** is laminated to an MDF core that is CARB2, TSCA Title VI certified, then finished with perfectly matched REHAU LaserEdge for a luxurious, monolithic effect. From cool to warm, endless design possibilities await when you accent with **RAUVISIO ferro**.



RAUVISIO ferro Aegean Anchor



Program options



Slab doors



Our slab doors are constructed of ¾ in thick RAUVISIO panels (varies by surface line) with REHAU LaserEdge on all four sides.

Options also include:

- slab doors
- drawer fronts
- base, tall and wall cabinet end panels
- toe kicks, filler panels and light rails (minimum 3 in wide, maximum 96 in long)

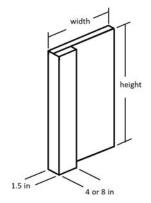
Edgebanded options

You can have all four sides of your component finished with edgeband, or only the sides of your choice.

Offered in all RAUVISIO House lines

NEW! Appliance end panels

- 1.5 in thick end panel with all edges finished with REHAU LaserEdge
- Available in sizes up to 4 ft W x 9 ft H with depth return options of 4 in and 8 in
- Offered in RAUVISIO brilliant, RAUVISIO noir, RAUVISIO crystal, RAUVISIO terra and RAUVISIO ingrain



Siena doors



Our **siena doors** are constructed of three ¾ in thick RAUVISIO panels assembled with REHAU LaserEdge on all four sides. For RAUVISIO terra, the two sides (stiles) will be vertical grain and the center piece will be horizontal grain.

Offered in RAUVISIO noir and RAUVISIO terra

Shaker doors



Our **shaker doors** are constructed of five separate RAUVISIO panels assembled with REHAU LaserEdge on all four sides. The 3 in wide frame (stiles and rails) consists of $\frac{3}{4}$ in thick material and the center panel consists of $\frac{5}{6}$ in thick material. Maximum warrantied size is 30 in W x 65 in H (762 mm W x 1651 mm H), any height over 48 in (1219.2 mm) requires a center rail.

Offered in RAUVISIO brilliant, RAUVISIO noir, RAUVISIO shade, RAUVISIO terra and RAUVISIO ingrain

Custom option

The custom option allows you to choose the following:

- custom widths for each stile and rail
- multiple panels high or wide
- custom widths for horizontal middle rail or vertical middle stiles (when choosing multiple panels)
- frame only, without center panel

Offered in RAUVISIO brilliant, RAUVISIO noir, RAUVISIO shade, RAUVISIO terra, RAUVISIO ingrain and RAUVISIO crystal (frame only)





Matte White



Matte Gold



Matte Silver



Matte Champagne



Matte Anthracite

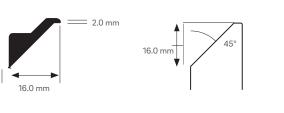


Matte Black

REHAU Integrated Handles personally suit each door or drawer front. With accentuated modern lines and unique streamlined styles, our handles are the perfect final touch to creative cabinet designs.

Hidden Recessed 2 mm

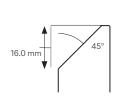
The 2 mm handle is almost invisible and combines exceptionally well with a flat profile, and also designed for upper cabinets doors.

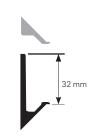


J Channel 32 mm

The 32 mm handle features a visible channel.









RAUVISIO noir Olive Detour with Matte Champagne integrated handles Left: J Channel 32 mm; Right: Hidden Recessed 2 mm

Handle specifications

Appearance	Hidden (2mm) or visible (32mm)		
Material	Anodized aluminum, multiple colors	Anodized aluminum, multiple colors	
End caps	Color matched		
Size parameters			
Minimum length	6 in (152.4 mm)		
	59 in (1498.6 mm)		

na.rehau.com/handles



Replace cabinet function with trending design

More beautiful and durable edge compared to self-edge

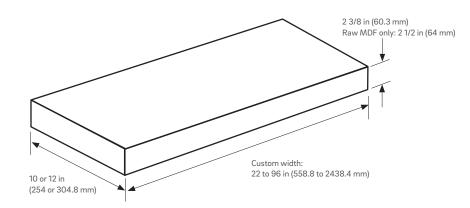
Infinite
design
options for
custom
requirements

Match cabinet doors or mix with curated collections

Quick and easy installation with simple hand tools **REHAU Floating Shelves** are an elegant way to expand storage for everything from dishes and small appliances to decorative objects, while complementing the clean, no-hardware design of modern cabinets.

Each floating shelf kit includes:

- Floating shelf
- Brackets
- Mounting/location block
- Foam block insert
- Hardware
- T25 bit for rugged structural screws
- Installation instructions



Applications

REHAU floating shelves are designed to use in any room for a sleek minimalistic storage option. They must be installed on a typical residential interior wall with studs.

Cleaning and care

Clean with a damp microfiber cloth and mild soap if needed. Avoid abrasive cleaners, solvent-based cleaners and harsh chemicals. Do not use paper towels, brushes or scouring pads. REHAU is not responsible for any damage done by abrasive cleaning products or procedures.

Protective coat


Depending on the surface, a protective peel coat may be applied to the top and bottom of the floating shelf. Do not expose peel coat to direct sunlight before removal. Remove promptly after installing the floating shelf. To remove peel coat, use rubber fingertips or our peel coat removal tool.

na.rehau.com/shelves

Specifications	
Application	Interior wall (2 x 4 in. wall studs 16 in. O.C. behind drywall)
Depth	10 or 12 in (254 or 304.8 mm)
Thickness	2 3/8 in (60.3 mm)
Raw MDF Thickness	2 1/2 in (64 mm)
Width	22 to 96 in (558.8 to 2438.4 mm)
Material	RAUVISIO brilliant, RAUVISIO noir, RAUVISIO terra and *NEW! Raw MDF, coming 2024
Core	MDF or particle board

*Raw MDF floating shelves can be painted, or laminated with your own material.

Raw MDF floating shelves are an unfinished standard-grade MDF. It is expected that the customer has access to finishing capabilities to prep and finish the product to their own standards and expectations and assumes full responsibility for the finish. The quality of the finished shelf is up to the customer. The shelf cannot be mechanically modified, including but not limited to cutting, drilling, adding hardware, etc. It is suggested to practice on a spare piece of MDF to determine the desired finish.



90

Online door portal

Get quotes and order custom cabinet doors online through REHAU's online order portal.

Once you sign up, our customer service team will complete your profile and apply your personal discount.

If you place an order before this has been done, your order will be placed on hold until your profile is completed. You may be required to purchase through a distributor. In this case, you can place the order online, and your distributor will contact you to complete your purchase.

To create a new account, simply go to na.rehau.com/cabinetdoors

Ordering information

Order details

- Orders placed in inches
- Order exact size down to nearest 1/16 in (1.5 mm)
- Order will be in width x height measurements
- All pricing is per square foot, FOB our fabrication center
- Shipping charges are added at time of order (when using order portal)

Grain direction

Grain matching is available for RAUVISIO terra and RAUVISIO ingrain. Components with vertical grain direction can be cabinet matched, while components with horizontal grain direction can be grain-flow matched.

Lead times

Lead times may vary per product. Typical orders ship within 7 business days but may take up to 15 business days to depart. Please note that larger, more complicated orders may take longer than 20 business days. The order portal will inform you of an accurate lead time for your order once it is confirmed. The day after you receive your acknowledgment is business day one provided a PO has been sent. Please contact Customer Service at (888) 734-2810 or check online for the most up-to-date lead times.

Order confirmatior

All orders are confirmed within 24 hours via email. Contact Customer Service at (888) 734-2810 if you do not receive an order confirmation.

All orders enter production the day following the order confirmation to allow for changes. Orders will be placed on hold until PO is received. Any order discrepancy must be reported to Customer Service within 24 hours of order receipt. REHAU is not liable for unreported order errors or discrepancies.

Order changes and cancellations

Changes or cancellations must be received in writing within 24 hours. Any changes made after the 24-hour cutoff may result in a 50-100% change fee unless the order is not yet in production.

Note: If you are purchasing REHAU cabinet doors through a distributor, please contact your distributor regarding any changes to your order.

Shipping and delivery

Orders will ship LTL or FedEx based on the component size and order size. Customers have a choice between REHAU carrier and customer carrier. If REHAU carrier is chosen, the shipping costs will be added based upon size and weight at the time of order. If customer carrier is chosen, there will not be any shipping charges applied, however there will be a packaging fee (\$25-\$150) applied after the order is placed. Shipping is only calculated for cut-to-size pieces.

Note: If you do not have a loading dock or you are delivering to a residence, please select "Freight with lift gate" when placing the order. (We will still ship FedEx if able).

Receiving your order

We strive to ship your orders accurately, completely and on time. Please inspect the contents of your shipment before signing your delivery receipt. If you are unable to inspect the contents upon receipt, and there is no visible damage to the packaging or skid, please note "Subject to Inspection for Internal Damage" on the bill of lading.

Damage, defects or missing product

Any damage or missing items due to damaged packaging must be documented on the bill of lading at the time of delivery, otherwise REHAU will not be held responsible. Photograph any exterior packaging damage before inspecting contents.

All damage and defects, concealed or not, and missing product must be reported within 48 hours of receipt to Customer Service at (888) 734-2810. When calling, please have the following information available: Order or Article No., Tracking or BOL No. and Date Received.

Remake orders

When damages, defects or errors are found with your order, within 48 hours of delivery, contact Customer Service at (888) 734-2810 or request a remake through the order portal.

To request a remake, click on your original order and select the button labeled "Request A Remake." Next, choose the components to remake and explain the reasoning why. Then, click "Save Changes." Your request will then be reviewed, and if accepted fabrication will be expedited.

Note: If you are purchasing REHAU cabinet doors through a distributor, please contact your distributor with the sizes and quantities to be remade.

Service and care

Warranty

Components manufactured by REHAU are warranted against defects occurring in the material or manufacturing process under normal use for 10 years from the date of original purchase. Complete warranty information can be found on our website at na.rehau.com/warranties

Warranty covers repair or replacement of product only. REHAU's liability will not exceed the invoiced amount of the covered product. Products manufactured outside our normal specifications are not covered by our warranty.

Our manufacturing tolerance is +/- 1/32 in. or 1 mm. Warp specification is 1.2 mm per linear foot. We recommend storing all components in a temperature controlled environment upon delivery.

Shaker doors are warrantied for warpage for doors and panels up to 30" wide x 65" high.

Handles are warrantied for warpage up to 60".

Heat and moisture resistance


Our products are engineered to meet strict European AMK kitchen tests for heat, humidity and water vapor intrusion. We've tested to 158°F (70°C), which exceeds KCMA standards requiring 24 hours at 120°F (49°C), and 70% humidity without showing discoloration, blistering or other material failure.

We are not responsible for material damage due to excessive heat and moisture beyond these specifications.

Cleaning and care

Remove protective film immediately following installation. We recommend using rubber fingertips or our peel coat removal tool. We do not recommend using a razor blade or any sharp objects to remove the peel coat.

Once protective film has been removed, components can be cleaned with mild soap and water and a damp cotton cloth. Do not use brushes, scouring pads or any abrasive materials on surfaces. Avoid any solvent-based cleaners or harsh chemicals.



We pay attention to details just like you.

Entrust us with your unfinished edges. Decades of perfecting our craft in polymers, pigments and print wheels have earned REHAU the reputation of the best surface-to-edge matchmaker in the industry. Whether it's the thousands of edgeband colors in multiple formulations we have in stock or something custom made for you, make a match that will last the entirety of its surfaced life.

na.rehau.com/edging

Best surfaceto-edge matchmaker in the industry. Freedom to choose from the largest selection of sizes and materials.

Innovating to solve issues at the edge, one roll at a time.

Zero-joint edgeband with REHAU LaserEdge

Elevate your design with zero-seams and zero glue.

REHAU LaserEdge is an edgeband with a pre-applied, co-extruded polymer functional layer that replaces traditional glue used to apply edgeband, allowing for a superior and seamless joint between the edgeband and board.

- Can be used with all zero-joint edgebanding machines including hot-air, laser, plasma and NIR
- No glue joint to collect dirt, chip away or yellow over time
- Achieve a monolithic panel look at a much lower price
- Creates an extremely heat and moisture resistant bond equal to or greater than PUR (no delamination)
- Higher quality edging allows you to promote a higher-end finished product at a premium

na.rehau.com/zero-joint

Search, sample and order edgeband on the REHAU Marketplace

- Find the perfect edge match for your project
- Stock program refreshed with the latest designs
- 10,000+ SKUs in thick and thin industry standard sizes
- Matches for the latest collections of the leading HPL and melamine manufacturers

www.rehau-marketplace.com



94

Designer resources

RAUVISIO House reference projects

Find inspiration in the latest design projects featuring RAUVISIO House surface lines. From bold and dramatic, to bright and airy, each space tells a unique, individual story.

na.rehau.com/reference-projects





For more information visit aia.org

View all REHAU AIA Continuing Education Seminars at rehau.com/us-en/aia-continuing-education

International Design Continuing Education Council



For more information visit idec.org

Material Bank



Everything overnight in a single box, seriously.

Material Bank, the world's largest material marketplace for the architecture and design industry, is the fastest and most powerful way to search and sample materials.


Discover new brands and products, and turn hours of work into minutes. materialbank.com











REHAU Planet first

As a family-owned business, we think long-term. Therefore, sustainability for us is not only the driver for the ecological change in economy and society but our commitment to future generations. At REHAU we focus on waste avoidance, recycling management, the conscious use of green electricity and the continuous expansion of recyclable materials in production and much more. We have recently reduced the ecological footprint of our products by an average of 35 percent. In combination with our partners, we have implemented recycling management in many products such as windows, tubing and furniture profiles – and this does not end with downcycling, but with the high-quality recovery of materials for long-lasting "second-life products."

We believe it is our duty to meet the needs of the present without compromising the prospects of future generations. This means taking good care of society and the environment as well as acting responsibly in all that we do. Sometimes this means making tough decisions that put planet before profit and people before products.

Sustainability is a driving force within the REHAU Group strategy. From our circular economy model to our approach for environmental and occupational safety, we expect REHAU employees and partners will help us build a sustainable business that future generations will be proud to inherit.

Acting sustainably is more than just a trendy thing to talk about. It's the fundamental belief of our company and the way we ensure that our actions today will serve our planet well for many years to come.

rehau.com/group-en/planet-first

Sustainability in action at REHAU



of CO2 saved (in 2021 in comparison to 2018)



recycling rate in total tonnage (2021)



>100.00t
saved by recycling old windows in window
production (2021)



>90.000t

Recycling rate for return materials in production (2021)



65% of packaging made from sustainable materials (2021)



20% of electricity saved (kWh/kg) (in 2020 in comparison to 2009)

Cleaning overview

Surface	General cleaning	Dish soap diluted with water	Strong solvents	Other acceptable cleansers
RAUVISIO brilliant	Only use microfiber cloths, no harsh chemicals or abrasives	Okay for use	Do not use	None
RAUVISIO noir RAUVISIO noir compact	Most cleansers, disinfectants and solvents are okay for use	Okay for use	Okay for use	Simple Green, ethanol, isopropyl alcohol
RAUVISIO shade	No harsh chemicals, abrasives or high acid content cleansers	Okay for use	Do not use	Window cleaner diluted with water
RAUVISIO crystal RAUVISIO crystal slim	Only use microfiber cloths, no harsh chemicals, strong solvents or corrosive abrasive cleanser	Okay for use	Do not use	Simple Green, ethanol, isopropyl alcohol
RAUVISIO terra	Most cleansers, disinfectants and solvents are okay for use	Okay for use	Okay for use	None
RAUVISIO ingrain	No harsh chemicals, abrasives or high acid content cleansers	Okay for use	Do not use	None
RAUVISIO ferro	No harsh chemicals, abrasives or high acid content cleansers	Okay for use	Do not use	Window cleaner diluted with water

Surface options overview

Surface	Slab doors	Shaker doors	Siena doors	1/4" panel cut-to-size	3/4" panel cut-to-size	Laminate sheets	Floating shelves	Appliance end panel	Integrated handles	Full 3/4" panel	Full 1/4" panel
RAUVISIO brilliant	•	•		•	•	•	•	•	•	•	
RAUVISIO noir	•	•	•	•	•	•	•	•	•	•	•
RAUVISIO noir compact											12 mm
RAUVISIO shade	•	•		•	•					•	
RAUVISIO crystal	•	Frame only			•	•		•	•	•	
RAUVISIO crystal Mirror	•				•				•	•	
RAUVISIO crystal slim											4 mm
RAUVISIO terra	•	•	•	•	•	•	•	•	•	•	•
RAUVISIO ingrain	•	•		•	•	•		•	•	•	•
RAUVISIO ferro	•				•				•	•	

RAUVISIO House lines updated board sizes

Starting May 2024
Contact customer service for the most updated information and colors affected.

Surface	Current board size	New board size		
RAUVISIO brilliant	1300 x 2800 x 19.3 mm 51 x 110 x 3/4 in	1300 x 2800 x 19.1 mm 51 x 110 x 3/4 in		
RAUVISIO noir	1300 x 3050 x 19.5 mm 51 x 120 x 3/4 in	No change		
RAUVISIO noir compact	1300 x 3050 x 12 mm 51 x120 x 15/32 in	No change		
RAUVISIO shade	1220 x 2800 x 19.3 mm 48 x 110 x 3/4 in	1220 x 3073 x 19.8 mm 48 x 121 x 3/4 in		
RAUVISIO crystal	1300 x 2800 x 19 mm 51 x 110 x 3/4 in	1300 x 2800 x 20.1 mm 51 x 110 x 3/4 in		
RAUVISIO crystal Mirror	1220 x 2400 x 19 mm 48 x 96 x 3/4 in	1220 x 2400 x 20.1 mm 48 x 96 x 3/4 in		
RAUVISIO crystal slim	1300 x 2800 x 4 mm 51 x 110 x 5/32 in	No change		
RAUVISIO terra	1300 x 3050 x 19.5 mm 51 x 120 x 3/4 in	No change		
RAUVISIO ingrain	1245 x 3073 x 19.5 mm 49 x 121 x 3/4 in	No change		
RAUVISIO ferro	1300 x 2800 x 18.6 mm 51 x 110 x 3/4 in	1300 x 3073 x 19.8 mm 51 x 121 x 3/4 in		
	*Thickness tolerance	e for all panels is ± 0.4 mm		







Scan for sample requests and recent updates

Customer Service Contacts

Hours Monday to Friday, 8 am to 6:30 pm EST Email orders.us@rehau.com

United States

Phone (888) 734-2810 Fax (616) 285-7622

Canada

Phone (888) 905-0345 Fax (514) 905-0490

For updates to publication, visit **na.rehau.com/resourcecenter**

Xxxxxx xxxx xx xxxxx xxxx xxxxxx

FSC° CXXXXX

The information contained herein is believed to be reliable, but no representations, guarantees or warranties of any kind are made as to its accuracy, suitability for particular applications or the results to be obtained therefrom. Before using, the user will determine suitability of the information for user's intended use and shall assume all risk and liability in connection therewith.

© 2024 REHAU Printed in Canada 100.760 en 09.2024