



TAMBOUR DOOR SYSTEMS

CREATIVE, SPACE-SAVING CABINET SOLUTIONS

Contents

1	Freedom in Cabinet Design	4
2	Diversity in Cabinet Design	6
3	Profiles and Ranges	8
4	Horizontal Application	10
	Track Systems	12
	Classic Track Recessed System	14
	Flex Track Recessed System	16
	Top Basic Track Surface-Mounted System	18
	Top Track Surface-Mounted System	
	Frame Track Overlay System	22
5	Vertical Application	24
	Mechanisms	26
	Caddy Brake	28
	Vertical Brake	30
	C6 Vertical Counterbalance	
	C3 Counterbalance	
	C3 Counterbalance Kit	38
6	Vetro Line	38
7	Acoustic Line	42
8	Quality and Service	46
9	Coordinating the Details.	48
10	Article Overview	50

Are your furniture and display designs keeping pace with the most contemporary trends in the market? Discover how REHAU tambour door systems can give your products a fresh look and increased functionality.



Advantages of REHAU Tambour Door Systems

When compared with sliding or hinged doors, as well as with traditional metal or wood tambour doors, our polymer-based tambour door systems offer numerous advantages.

Practical

Give full access to cabinet contents.

Functional

Operate smoothly and quietly.

Space-Saving

Require minimal space with no doors that open out into the work area.

Unique Design

Provide endless possibilities for cabinet sizes, designs and finishes.

Reliable

Do not stick or swell with humidity.

Durable

Resist scratching better than hot stamped or foiled products.

Versatile


Suitable for new or retrofit applications.




Horizontal Application

Internally Mounted Track







Front Mounted

Track

Track System

Recessed Classic Flex



Top



Profile Depth

Rear Wall (RW) Side Wall (SW)









Design Range

Metallic Line Printed Line

Solid Line







 $\ \square$ conditionally recommended



Vertical Application

Made-to-Measure Sizes

Profile Depth

Mechanism



8 mm



8 mm



8 mm



Design Range

Vetro Line* Metallic Line

Printed Line Solid Line









^{*} Standard sizes (1) 25 mm (2) 20 mm

Design ranges for style and function

Solid Line White, gray and black

Printed Line Aluminum, champagne, pine gray and walnut

Metallic Line Aluminum and brushed stainless steel

Vetro Line Green, black and white glass

Acoustic Line Aluminum and white

Track systems for horizontal applications give design flexibility

Classic Recessed
Flex Recessed
Top Basic Fitted
Top Fitted
Frame Overlay

Convenient mechanisms for vertical applications

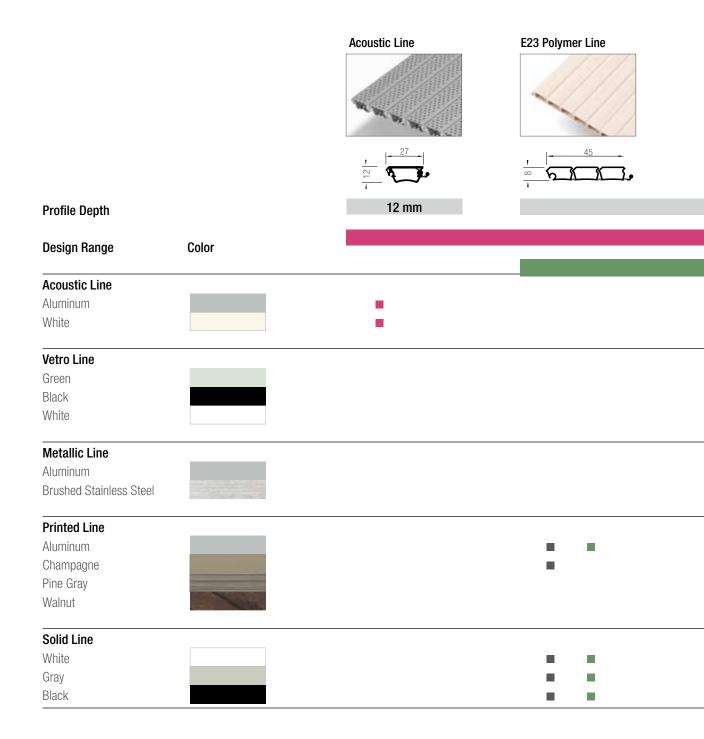
For special designs you have the choice of the following mechanisms:

- Caddy brake
- Vertical brake
- C6 vertical counterbalance mechanism
- C3 vertical counterbalance mechanism

C3 kits are available for vertical application.




PROFILES AND DESIGN RANGES





REHAU offers a complete system for nearly every type of horizontal tambour door application. The combination of tracks and profiles gives you the flexibility to create doors with cohesive style and function for any space. Rear and side-wall orientations allow for maximized storage options based on cabinet size.

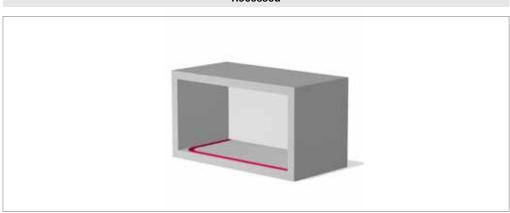




TRACK SYSTEMS

Internally Mounted Track

Recessed



Classic Recessed

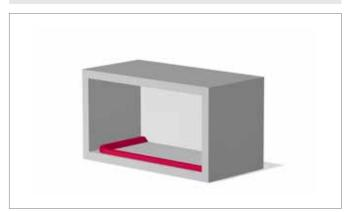


Flex Recessed



- Classic track technology
- Recessed track
- A choice of running direction into the rear wall or the side wall
- Freedom in cabinet design due to new contoured capabilities
- Flexible, recessed track
- Any outward curved running direction
- Minimum internal radius Ri = 35.5 mm
- Possible to cold-bend the track by hand

Fitted



Top Basic



- Easy assembly
- No milling, just cut into lengths and screw
- Can also be assembled as a retrofit
- Track systems in solid colors






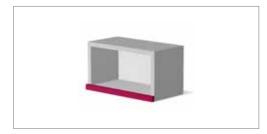
- Easy assembly
- No milling, just cut into lengths and screw
- Can also be assembled as a retrofit
- High-quality appearance, due to no visible crossover between track/spiral/ 90° corner
- Tracks in aluminum; covers available in solid colors

Front Mounted Track

Overlay



Frame



- Impressive framed design
- Easy assembly: no milling, just cut into lengths and screw
- Standard front design for horizontal and vertical cabinets
- Track system (19 mm) appears flush to standard hinged doors

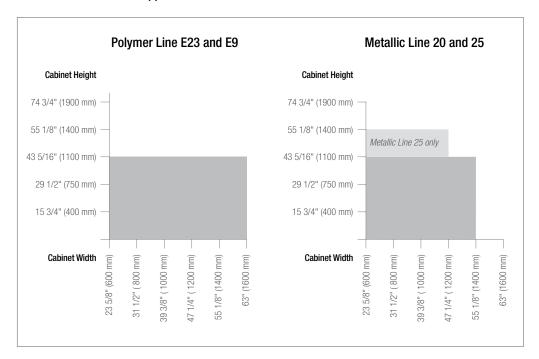
CLASSIC TRACK RECESSED SYSTEM




- Classic track technology
- Recessed track
- A choice of running direction into the rear wall or the side wall

	8 mm Thick Profiles
Profile Type	
E23 Polymer Line	-
E9 Polymer Line	•
Metallic Line 20	
Metallic Line 25	•
Design Line	
Metallic Line	
Printed Line	
Solid Line	







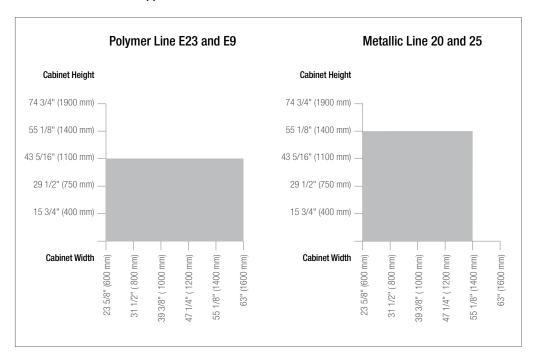
FLEX TRACK RECESSED SYSTEM



- Freedom in cabinet design due to new contoured capabilities
- Flexible, recessed track
- Any outward curved running direction
- Minimum internal radius Ri = 35.5 mm
- Possible to cold-bend the track by hand

	8 mm Thick Profiles
Profile Type	
E23 Polymer Line	
E9 Polymer Line	-
Metallic Line 20	
Metallic Line 25	
Design Range	
Metallic Line	
Printed Line	
Solid Line	







TOP BASIC TRACK SURFACE-MOUNTED SYSTEM

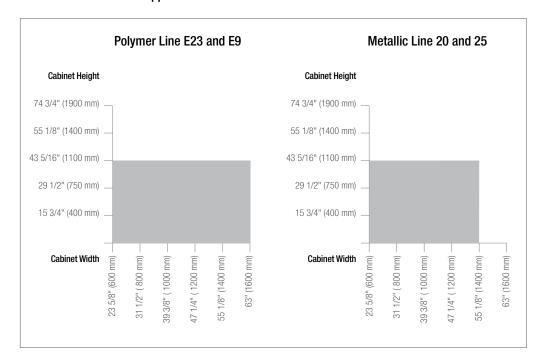


- Easy assembly
- No milling, just cut into lengths and screw
- Can also be assembled as a retrofit
- Track systems in solid colors

	8 mm Thick Profiles
Profile Type	
E23 Polymer Line	
E9 Polymer Line	
Metallic Line 20	
Metallic Line 25	
Design Range	
Metallic Line	
Printed Line (track system in solid)	
Solid Line	









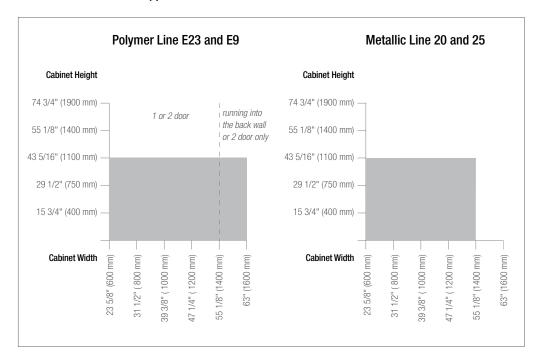
TOP TRACK SURFACE-MOUNTED SYSTEM




- Easy assembly
- No milling, just cut into lengths and screw
- Can also be assembled as a retrofit
- High-quality appearance, due to no visible crossover between track/spiral/90° corner
- Tracks in aluminum; covers available in solid colors

	8 mm Thick Profiles
Profile Type	
E23 Polymer Line	
E9 Polymer Line	
Metallic Line 20	
Metallic Line 25	•
Design Range	
Metallic Line	
Printed Line	
Solid Line	







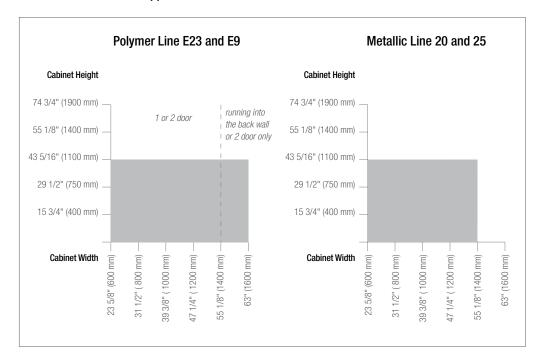
FRAME TRACK OVERLAY SYSTEM




- Impressive framed design
- Easy assembly: no milling, just cut into lengths and screw
- Standard front design for horizontal and vertical cabinets
- Overlay track system (19 mm) appears flush to standard hinged doors

	8 mm Thick Profiles
Profile Type	
E23 Polymer Line	-
E9 Polymer Line	
Metallic Line 20	
Metallic Line 25	•
Design Range	
Metallic Line	•
Printed Line	-
Solid Line	








REHAU offers a complete system for nearly every type of vertical tambour door application. When combining components, you have a variety of possibilities for the design of your cabinet. Our selection of counterbalance systems satisfies a broad range of requirements — from small caddies to wall cabinets in offices to demanding kitchen and store fixture applications. Design and functionality are at the forefront of every combination.





MECHANISMS



	Mechanism					
	Caddy Brake	Vertical Brake	C6	C3		
Running Direction						
Back wall				•		
Spiral	•	•				
Track System						
Classic				•		
Flex						
Top Basic						
Тор				•		
Frame			•			

[☐] Certain conditions may apply

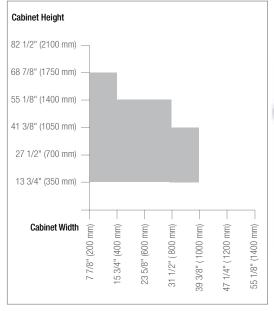
CADDY BRAKE




- Application in wooden cabinets with recessed or fitted tracks and spirals
- Braking module for direct installation
- Easy assembly with minimal preparation effort
- Opening direction from top to bottom
- Possible to make adjustments from the outside in cabinets that have already been assembled
- One brake per cabinet is sufficient; if necessary, a second brake can be added on opposite side
- Application with E23 Polymer Line and Metallic Line 25

	Track System				
	Classic	Flex	Top Basic	Тор	Frame
Profile Depth	8 mm	8 mm	8 mm	8 mm	8 mm
Running Direction					
Back wall					
Spiral	•				
Profile Type					
E23 Polymer Line					
Metallic Line 20					
Metallic Line 25					
Design Range					
Solid Line				-	-
Printed Line				-	
Metallic Line					-







VERTICAL BRAKE



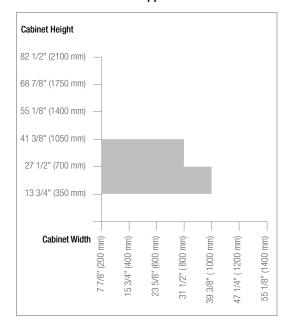
- Double functions as a handle glide especially for small cabinets
- Brakes the run of the tambour on opening and closing
- Braking effect on both sides and ends of handle
- $-\,$ Can be combined with handle Art. No. 779330 and Art. No. 779340
- Application with E23 Polymer Line

	Track System				
	Classic Flex Top Basic Top Fra			Frame	
Profile Depth	8 mm	8 mm	8 mm	8 mm	8 mm
Running Direction					
Back wall					
Spiral	-	-			
Profile Type					
E23 Polymer Line		-			
Metallic Line 20					
Metallic Line 25					
Design Range					
Solid Line		-			
Printed Line		-			
Metallic Line					



☐ Certain conditions may apply

Recommended Areas of Application





Art. No. 779680

C6 VERTICAL COUNTERBALANCE

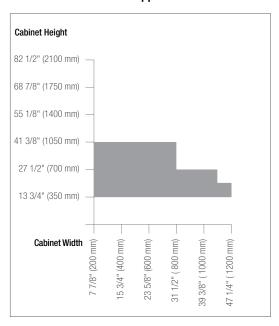


- Application in wooden cabinets with recessed or fitted tracks and running direction into the rear wall
- Active weight balancing for opening from bottom to top
- Simple solution with minimum space required in the cabinet
- Application with E23 Polymer Line and Metallic Line 20

	Track System				
	Classic	Flex	Top Basic	Тор	Frame
Profile Depth	8 mm	8 mm	8 mm	8 mm	8 mm
Running Direction					
Back wall	-			-	-
Spiral					
Profile Type					
E23 Ploymer Line	-		-	-	
Metallic Line 20	-			-	
Design Range					
Solid Line	-			-	
Printed Line					
Metallic Line	-			-	



☐ Certain conditions may apply






C3 COUNTERBALANCE

Complete system for vertical application:

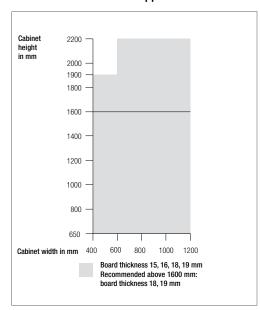
- Convenient running properties
- Optimal weight balancing of the tambour door due to high-quality counterbalance mechanism
- Minimal space required for all cabinet heights
- Area of application up to max. 6 shelf heights
- Increased flexibility from 350 to 1,233 mm interior width as a result of extension
- Application with E23 Polymer Line and Metallic Line 20 and 25





C3 COUNTERBALANCE





VERTICAL APPLICATION

C3 COUNTERBALANCE KIT



C3 counterbalance tambour door system kits are part of a wide range of design solutions available from our Express Collection stock program.

The ready-to-assemble kits include all system components for quick, convenient, out-of-the box cabinet installation.

Sizes Available

Width		400	18	500	21	550	600	24	700	30	800	900	36	1000	42	1200	48
		mm	in	mm	in	mm	mm	in	mm	in	mm	mm	in	mm	in	mm	in
Height	48	•	•	•	•	•	•	•	•	•	•	•	•	•	•	•	•
in	60	•	•	•	•	•	•	•	•	•	•	•	•	•	•	•	•
	72	•	•	•	•	•	•	•	•	•	•	•	•	•	•	•	•
	82							•	•	•	•	•	•	•	•	•	•

Note: Sizes for C3 kits are calculated as outside cabinet dimensions with 3/4" (19 mm) board thickness leaving a 3 mm reveal to ensure alignment with surrounding cabinets.

VETRO LINE

THE FASCINATION OF GLASS

A modern premium kitchen design is simply not complete without the use of glass doors and translucent materials. REHAU's Vetro Line tambour door system combines the easy installation of the REHAU cassette system and the design element of pure glass for a very refined solution. The pre-configured cassette system only requires a few screws to secure it in place, and the result is a ready-to-use, premium cabinet.






VETRO LINE

GLASS TAMBOUR DOOR SYSTEM



Vetro Line offers significant advantages in terms of function and design.

The system perfectly combines the ease of installation and the excellent running properties of the reliable REHAU cassette systems and the design aspect of glass. ESG (tempered safety glass) provides a tough surface for heavy loads and resists cracking. Using 50 mm wide slats, Vetro Line creates a harmonious, translucent and two-dimensional front. Both glass and frame profiles are easy to clean and provide a cool aluminum touch as well as a high-quality look. REHAU expertise is also hidden behind the slats: in the form of the reliable C5 vertical counterbalance mechanism.





Sizes Available

					Height			Height	
				1	000 mm			1500 mm	
				Green	Black	White	Green	Black	White
	Slat Width	Mechanism	Surface Accessories						
Width 600 mm	50 mm	C-Box	Aluminum						
Width 900 mm	50 mm	C-Box	Aluminum						
Running Tracks	16 mm								
Running Tracks	19 mm								

- Express Collection Stocked
- Custom Production

ACOUSTIC LINE

INTELLIGENT SOUND-ABSORBING SOLUTION




REHAU Acoustic Line improves office environments through the intelligent combination of acoustical materials and furniture.

The desire for openness, transparency and space-related flexibility has unbalanced the acoustics in today's workplaces. The modern trend for large open-plan offices requires innovative technical solutions to reduce sound propagation. The battle between free exchange of information and required concentration presents a considerable challenge for flexible room acoustics.

When it comes to shielding sound, reducing noise disturbance levels and minimizing reverberation time, REHAU Acoustic Line is the ideal technical solution.

Acoustic Line uses a special profile with punched holes in the front face, behind which sits an acoustic non-woven fleece. The acoustic fleece inside the profile acts as an absorption material, soaking up the sound wave energy as it enters the profile and preventing it from re-emerging. As a result, a REHAU Acoustic Line cabinet absorb up to 80% of the sound that come in contact with it, which is almost 7 times the absorption capacity of a conventional cabinet.

The special feature of the product is its linear absorption across the whole frequency range. The broad-band absorber is especially effective at absorbing deep and high tones in addition to the speech-related frequency ranges.



ACOUSTIC LINE

INTELLIGENT SOUND-ABSORBING SOLUTION



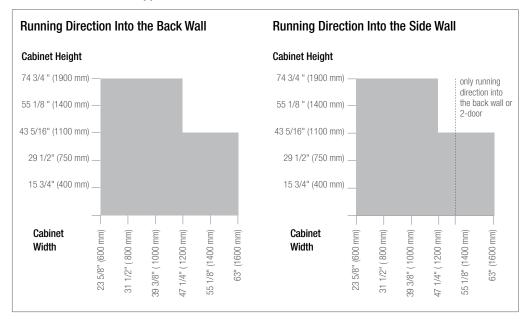
- Flexible layout which allows sound to be reduced directly at the source of the noise
- Sound shielding and absorption in the proximity of the employee
- Produced using polypropylene (PP) material
- Optimizes space saving by combining acoustic and functional design
- Broadband absorber helps greatly reduce sound reverberation time

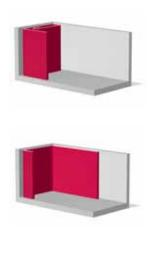
	12 mm Thick Profiles*
Profile Type	
E23 Polymer Line	
E9 Polymer Line	
Metallic Line 20	
Metallic Line 25	
Acoustic Line	
Design Range	
Acoustic Line	
Metallic Line	
Printed Line	
Solid Line	



^{*} Can be used with 8 mm track with extra processing

Recommended Areas of Application





QUALITY AND SERVICE

REHAU'S CUSTOMER COMMITMENT



Quality Management

REHAU's quality management system is based on a range of demanding requirements, including those stipulated by ISO 9001 and ISO/TS 16949.

Research and Innovation

As a leading polymer processor, REHAU operates in an innovative and technology-oriented environment. Decades of experience combine with our core competencies in material development, system design and surface technology to make us a leading innovator of furniture products.

Independence

By focusing on medium- and long-term goals rather than on short-term profits, REHAU is a steady and dependable business partner. With an emphasis on stable growth, we target industries and regions that promise long-term potential. Economies of scale and sharing knowledge across industries give REHAU a strategic advantage.

Environmental Stewardship

Environmental protection concepts play an important role in our product development and design. At every stage of development, we consider recycling options — from designing products using recycled content to improving product recyclability to increasing a product's longevity. Our production plants also set environmental targets and several have achieved ISO 14001 certification for their environmental management systems.



Central Customer Service Centers

Customer service centers with highly trained sales staff have been established for the US and Canada to provide fast and reliable answers to all order-related questions.

Central Distribution Centers

Through central distribution centers in the US and Canada, REHAU offers a 24-hour turn around for stocked articles. For orders received before noon, 90% ship the same day.

REHAU Academy Events

REHAU Academy is a unique program that allows you to take advantage of the expertise of our local sales personnel to maximize your success with our unique product range. We facilitate on-site training for you and your customers on the REHAU product range, trends in the industry as well as technical and process improvements.

REHAU Technical Support Service

With 30 plus years of experience in the application of edgebanding, REHAU technical staff is available to answer technical questions.

COORDINATING THE DETAILS

DESIGNING IN METALLIC

Attention to detail is an important part of kitchen design.

Gone are the days when a series of components with different surface finishes had to be laboriously matched to one another, because REHAU'S metallic range coordination guide allows you to work with uniform surface finishes and individual highlights.

Whether it's aluminum or our exclusive brushed stainless steel finish, REHAU offers real value across the entire range of products. The careful selection of materials ensures that edgebands, tambour doors, wall seal systems and plinth covers are matched to create furniture with a uniformly stylish look.



Once again, the best of both worlds – functionality and the ease of fabrication of polymer materials – combines to emulate the design quality and feel of solid aluminum.



1 Tambour Door Systems

The stylish aluminum finish provides highlights in any room.



2 Edgebanding

Edgeband that can be applied around tight radii and does not require re-working, with a genuine aluminum surface.



3 Backsplash Systems

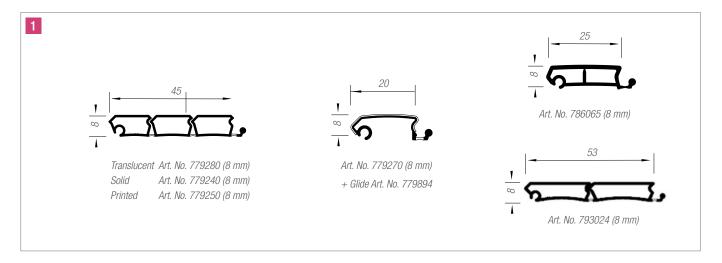
Wall seal profiles that add a stylish touch to worktops, even in the smallest alcoves.

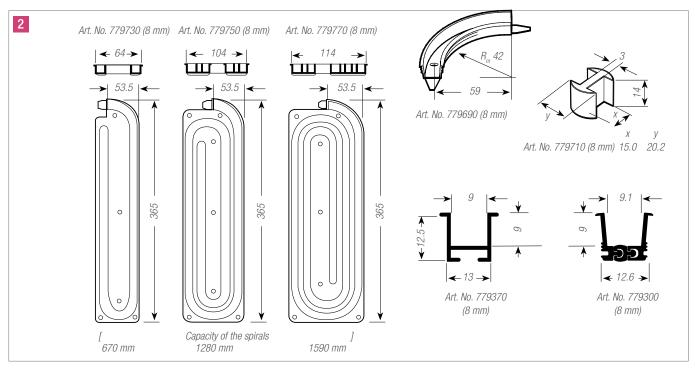


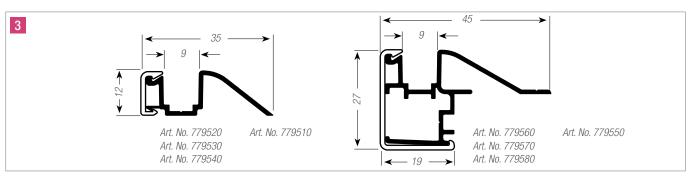
4 Plinth Cover Systems

Hollow-chambered profiles with a soft transparent sealing lip that creates a reliable barrier against dirt and moisture.

ARTICLE OVERVIEW







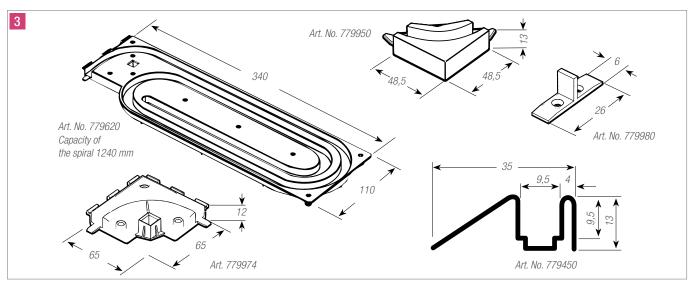
Note: All dimensions are in mm

						Solid Line			Prin Lir			Meta Lir		Acou Lin	
Article Number	Article Description	Material	Profile Length	Packaging	White	Gray	Black	Aluminum	Champagne	Pine Gray	Walnut	Aluminum	Brushed Stainless Steel	White	Aluminum

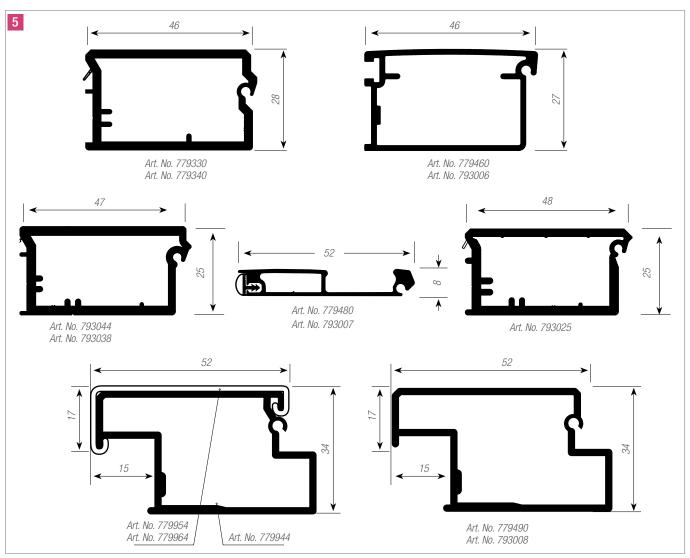
1	Tambour Door Profiles													
779240	E23 Solid	RAU-PVC	2.5 m	88 lg	9010	7035	9011							
779250	E23 Printed	RAU-PVC	2.5 m	88 lg				5427	1100E					
793024	E9 Printed	RAU-PP	2.5 m	66 lg				7194		1243W	1705W			
786172	Metallic Line 20	Alu	2.5 m	240 lg									360L	
779270	Metallic Line 20	Alu/ RAU-PP	2.5 m	240 lg								230L (E6EV1)		
786065	Metallic Line 25	Alu/ RAU-PP	2.5 m	168 lg								230L (E6EV1)	360L	

2	CLASSIC and FLEX Track Systems										
779370	8 mm Track	RAU-PVC	2.5 m	20 lg	9010	7035	9011				
779300	8 mm Flexible track	RAU-PP	2.5 m	20 lg		7035	98001				
779710	Center stopper 8 mm	RAU-PA		40 pcs	9010	7035	9011				
779690	90° Connector 8 mm	RAU-PA		40 pcs	9010	7035	9011				
779730	Spiral 8 mm 2-way	RAU-PA		40 p			9011				
779750	Spiral 8 mm 4-way	RAU-PA		20 p		7035	9011				
779770	Spiral 8 mm 5-way	RAU-PA		20 p			9011				

3	TOP and FRAME Track Systems											
779510	TOP aluminum track	Alu	2.5 m	8 lg						230L (E6EV1)		
793015	TOP track, stainless steel	Alu	2.5 m	8 lg							360L	
779530	TOP solid cover	RAU-PVC	2.5 m	8 lg	9010	7035	9011					
779540	TOP printed cover	RAU-PVC	2.5 m	8 lg				5427				
779520	TOP aluminum cover	Alu	2.5 m	8 lg						230L (E6EV1)		
793001	TOP stainless steel cover	Alu	2.5 m	8 lg							360L	
779550	FRAME aluminum track	Alu	2.5 m	8 lg								
793016	FRAME track; stainless steel	Alu	2.5 m	8 lg								
779570	FRAME solid cover	RAU-PVC	2.5 m	8 lg	9010	7035	9011					
779580	FRAME printed cover	RAU-PVC	2.5 m	8 lg				5427				
779560	FRAME aluminum cover	Alu	2.5 m	8 lg						230L (E6EV1)		
793009	FRAME stainless steel cover	Alu		10 set							360L	
779630	FRAME end caps	RAU-POM		10 set	9010	7035	9011	38261				
793010	FRAME intake guide	RAU-POM		10 p			9011					







Note: All dimensions are in mm

				Solid Line			Prir Li	ited ne		Meta Lir		Acou Lir	
Article Number Article Description	Profile Length	Packaging	White	Gray	Black	Aluminum	Champagne	Pine Gray	Walnut	Aluminum	Brushed Stainless steel	White	Aluminum

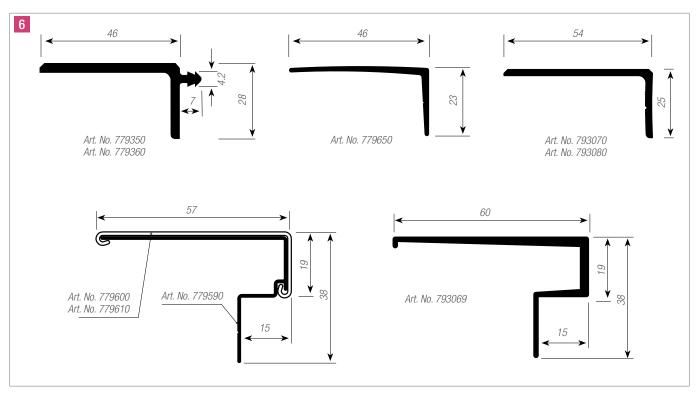
3	TOP and FRAME Track Systems											
779620	TOP/FRAME spirals 4-way	RAU-PA		20 p			9011					
779974	TOP/FRAME 90° corner	RAU-PA		40 pcs			9011					
779980	TOP center stopper	RAU-PA		40 pcs	9010	7035	9011	38261				
779450	TOP BASIC track 8 mm	RAU-PVC	2.5 m	20 lg			9011	38261				
779950	TOP BASIC 90° connector 8 mm	RAU-PA		40 pcs			9011	38261				

4	C3 Tracks									
779880	Vertical track 19 mm	Alu	2.3 mm	1 p				230L		
793030	End caps for track 779880		15.5 m	20 p		9006				

5	Handles														
779330	Solid handle	RAU-PVC	2.5 m	8 lg	9010	7035	9011								
779340	Printed handle	RAU-PVC	2.5 m	8 lg				5427	1100E						
779660	Handle glide 8 mm	RAU-POM		20 p	9010	7035	9011								
779460	Aluminum handle	Alu	2.5 m	8 lg								230L (E6EV1)			
793006	Stainless steel handle	Alu	2.5 m	8 lg									360L		
779904	Aluminum handle glide	RAU-POM		20 p			9011								
779480	Aluminum combi handle	Alu	2.5 m	8 lg								230L (E6EV1)			
793007	Stainless steel combi handle	Alu	2.5 m	8 lg									360L		
779914	Combi handle glide	RAU-POM		20 p		7037									
779944	Aluminum frame handle lower part	Alu	2.5 m	8 lg								mill- finish (EO/CO)			
779954	Solid handle frame cover	RAU-PVC	2.5 m	8 lg	9010	7035	9011								
779964	Printed handle frame cover	RAU-PVC	2.5 m	8 lg				5427							
779490	Aluminum frame handle	Alu	2.5 m	8 lg								230L (E6EV1)			
793008	Stainless steel frame handle	Alu	2.5 m	8 lg									360L		
779884	Frame handle glide	RAU-POM		20 p		7035	9011								
793025	Flush printed handle for E9	RAU-PP	2.5 m	8 lg				7194		1243W	1705W				
793019	Handle glide for flush handle	RAU-POM		20 p			9011								
793044	Solid Acoustic Line handle	RAU-PP	2.5 m	8 lg										V1865	
793038	Printed Acoustic Line handle	RAU-PP	2.5 m	8 lg											7194
793037	Handle glide for Acoustic Line	RAU-POM		20 p			9011								

 $\label{eq:general_policy} Ig = Iengths, \, p = pairs, \, pcs = pieces$





Note: All dimensions are in mm

						Solid Line			Prir Li			Meta Lir		Acot Lir	
Article Number	Article Description	Material	Profile Length	Packaging	White	Gray	Black	Aluminum	Champagne	Pinegray	Dark Olive	Aluminum	Brushed Stainless steel	White	Aluminum

5	Handles											
793060	Solid center handle	RAU-PVC	2.5 m	8 lg	9010	7035	9011					
779920	Printed center handle	RAU-PP	2.5 m	8 lg				7194				
779930	Aluminum center handle with adapter profile	Alu/RAU-PP	2.5 m	8 lg						230L (E6EV1)		
793014	Stainless steel center handle with adapter profile	Alu	2.5 m	8 lg							360L	
779960	Glide for center handle Art. No. 779930	PA		10 p		7035						

6	Cover profiles														
779350	Solid cover profile	RAU-PVC	2.5 m	8 lg	9010	7035	9011								
779360	Printed cover profile	RAU-PVC	2.5 m	8 lg				5427	1100E						
779650	Aluminum cover profile	Alu	2.5 m	8 lg								230L (E6EV1)			
793004	Stainless steel cover profile	Alu	2.5 m	8 lg									360L		
779590	Aluminum frame cover profile lower part	Alu	2.5 m	8 lg								mill- finish (EO/CO)			
779600	Solid frame cover profile upper part	RAU-PVC	2.5 m	8 lg	9010	7035	9011								
779610	Printed frame cover profile upper part	RAU-PVC	2.5 m	8 lg				5427							
793069	Aluminum frame cover profile	Alu	2.5 m	8 lg								230L (E6EV1)			
793078	Frame stainless steel cover profile	Alu	2.5 m	8 lg									360L		
793026	PP Printed cover profile	RAU-PP	2.5 m	8 lg						1243W	1705W				7194
793045	PP Solid cover profile	RAU-PP	2.5 m	8 lg										V1865	

7	Counterbalance Mechanisms								
779640	Caddy brake (Installation right)	RAU-POM	10 pcs		9011				
779680	Vertical brake E23	RAU-POM	20 p		9011				
779970	C6 Vertical counterbalance mechanism	RAU-POM	5 pcs						
779310	C3 – width 400 mm		1 pcs						
779840	C3 – width 600 mm		1 pcs						
779850	C3 – width 800 mm		1 pcs						
223918	C3 – width 36"		1 pcs						
223919	C3 – width 42"		1 pcs						
223920	C3 – width 48"		1 pcs						
779320	Extension C3 + guide roller wheel set *		1p+ 1 pcs						

8	Accessories								
793039	Adhesive tape 50 m		1 pcs						
779790	Lock		20 pcs						
779800	Handle Silver 128 mm		20 pcs						
779810	Handle Silver 192 mm		20 pcs						

 $[\]label{eq:general_policy} Ig = Iengths, p = pairs, pcs = pieces$



www.rehau.com 100.304 03.2012 rehau.mailbox@rehau.com